Project Overview Report May 26, 2010

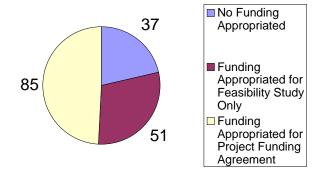
Currently there are 173 projects in the capital pipeline, of which 26 are in the closeout/Audit Complete category, leaving 147 active projects.

Local Vote Authorization

Since the March Board Meeting:

Feasibility Funding Appropriated: Lunenberg, Saugus, Spencer-E. Brookfield, Stoneham, Webster, Wilmington

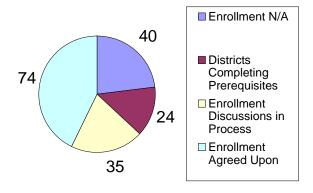
Project Funding Appropriated: Ashland, Berlin-Boylston, Burlington (MS), Carlisle, Easthampton, Marblehead-Glover, Southshore Reg Voc Tech



Design Enrollment

Since the March Board Meeting:

• MSBA has formalized enrollment data collection for Regional Vocational/Agricultural Tech High Schools.



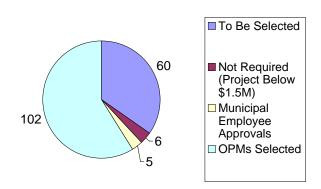
Owner's Project Managers

Since the March Board Meeting the following Districts have completed the OPM selection process:

- Somerville PS Feasibility Study (Town Employee)
- Springfield PS Feasibility Study (Arcadis)
- Assabet Valley Reg Voc Tech Feasibility Study (SBS)
- Southeastern Voc Tech HS Feasibility Study (RF Walsh)
- Bay Path Reg Voc Tech HS Feasibility Study (Heery)

The following Districts are tentatively scheduled for upcoming meetings:

- Shawsheen Valley Regional Vocational School District
- Winthrop PS

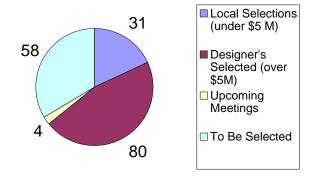


Designers

Since the last Board of Directors Meeting the DSP has met three times resulting in 3 additional Districts completing the Designer selection process.

The following District's are tentatively scheduled for upcoming meetings:

- Southwick-Tolland June 15
- Norfolk County Agr. June 15
- Franklin July 13
- Southeastern Reg. Voc Tech HS July 13



Since the last report to the Board, the Designer Selection Panel has met three times.

Panel Date	District/School	Status	Estimated Project Cost	# of Proposals Received	Top 3-Ranked Firms	Interviews Requested	First-Ranked Selection
4/6/2010	Quincy PS – Central MS	Designer Selection	\$35m - \$45m	13	- AI3 Architects - CGKV Architects - Kaestle Boos	Yes	TBD
4/6/2010	Informational Interviews – Durkee, Brown, Viveiros & Werenfels Architects						
4/6/2010	Informational Interviews – The Architectural Team, Inc.						
4/6/2010	Informational Interviews – Fletcher Thompson Architecture Engineering, LLC						
5/4/2010	Quincy PS – Central MS	Designer Selection	\$35m - \$45m	13	- AI3 Architects - CGKV Architects - Kaestle Boos	Interviews Held	AI3 Architects
5/4/2010	Douglas PS – Douglas IS	Designer Selection	\$24m - \$42m	15	- DiNisco Design - Kaestle Boos - Lamoureux Pagano - Taylor & Burns	Yes	TBD
5/4/2010	Medway PS – Medway MS	Designer Selection	\$8m - \$20m	5	- Knight, Bagge & Anderson - Mount Vernon Group - TLCR Associates	No	Knight, Bagge & Anderson
5/18/2010	Douglas PS – Douglas IS	Designer Selection	\$24m - \$42m	15	- DiNisco Design - Kaestle Boos - Lamoureux Pagano - Taylor & Burns -	Interviews Held	DiNisco Design

Commissioning

To date, the MSBA has assigned Commissioning Consultants to twenty six projects as follows:

District	School	Estimated Const. Cost (millions)	Commissioning Consultant	Contract Amount
Hanover	Hanover HS	\$49.0	Horizon Engineering Associates, LLP	\$176,039
Marblehead	Village ES	\$15.8	RDK Engineering	\$112,108
Plymouth	Plymouth North HS	\$70.0	Sebesta Blomberg & Associates	\$224,480

District	School	Estimated Const. Cost (millions)	Commissioning Consultant	Contract Amount
Springfield	Putnam Voc. HS	\$100.0	Strategic Building Solutions	\$207,079
Belmont	Wellington ES	\$28.8	Strategic Building Solutions	\$90,149
Foxborough	Foxborough HS	\$16.3	Consulting Engineering Services, LLC	\$155,300
Littleton	Russell Street ES	\$11.0	WSP Flack + Kurtz	\$102,250
Middleton	Howe-Manning ES	\$24.0	Foreman Building Commissioning, LP	\$102,576
Wellesley	Wellesley HS	\$130.0	RFS Engineering	\$228,700
Brookline	John D Runkle K-8	\$22.5	Consulting Engineering Services, LLC	\$109,260
Burlington	Memorial ES	\$28.0	Consulting Engineering Services, LLC	\$74,500
Danvers PS	Danvers HS	\$62.7	Turner Facilities Management Solutions	\$185,278
Needham	Newman ES	\$21.9	RFS Engineering	\$93,530
Wayland	Wayland HS	\$59.7	WSP Flack + Kurtz	\$166,600
Hampden- Wilbraham	Minnechaug Reg HS	\$66.5	Horizon Engineering Associates, LLP	\$179,200
Woburn PS	Goodyear ES	\$19.9	Strategic Building Solutions	\$92,679
Nashoba PS	Pompositticut Primary	\$31.1	Strategic Building Solutions	\$119,052
Rochester PS	Rochester Mem. ES	\$26.5	Horizon Engineering Associates, LLP	\$104,870
Rockland PS	John W Rogers MS	\$66.5	Consulting Engineering Services, LLC	\$237,300
Natick PS	Natick HS	\$72.5	RFS Engineering	\$205,500
Sturbridge PS	Burgess ES	\$36.5	Horizon Engineering Associates, LLP	\$98,400
Billerica PS	Parker ES	\$27.0	Sebesta Blomberg & Associates	\$88,129
New Bedford PS	Abraham Lincoln	\$21.0	Sebesta Blomberg & Associates	\$90,800
Sharon PS	Sharon MS	\$35.8	Horizon Engineering Associates, LLP	\$126,900
Dedham PS	Avery ES	\$17.9	WSP Flack + Kurtz	\$69,750
Norfolk PS	Freeman-Centennial IS	\$28.9	WSP Flack + Kurtz	\$91,000
Grafton PS	Grafton Memorial SHS	\$57.4	Horizon Engineering Associates, LLP	\$155,800
Southbridge PS	Southbridge HS	\$60.1	Environmental Health & Engineering	\$219,800
Hamilton- Wenham PS	Cutler ES	\$1.2	Sebesta Blomberg & Associates	\$38,600
Total	29	\$1208.5	Total	\$3,945,629

Projects for which we are currently seeking proposals and/or negotiating Work Orders include:

District	School	Responses Received
Carlisle PS	Carlisle K-8	4/12/2010
Tewksbury PS	Tewksbury Memorial HS	4/29/2010
Shrewsbury PS	Sherwood MS	4/29/2010

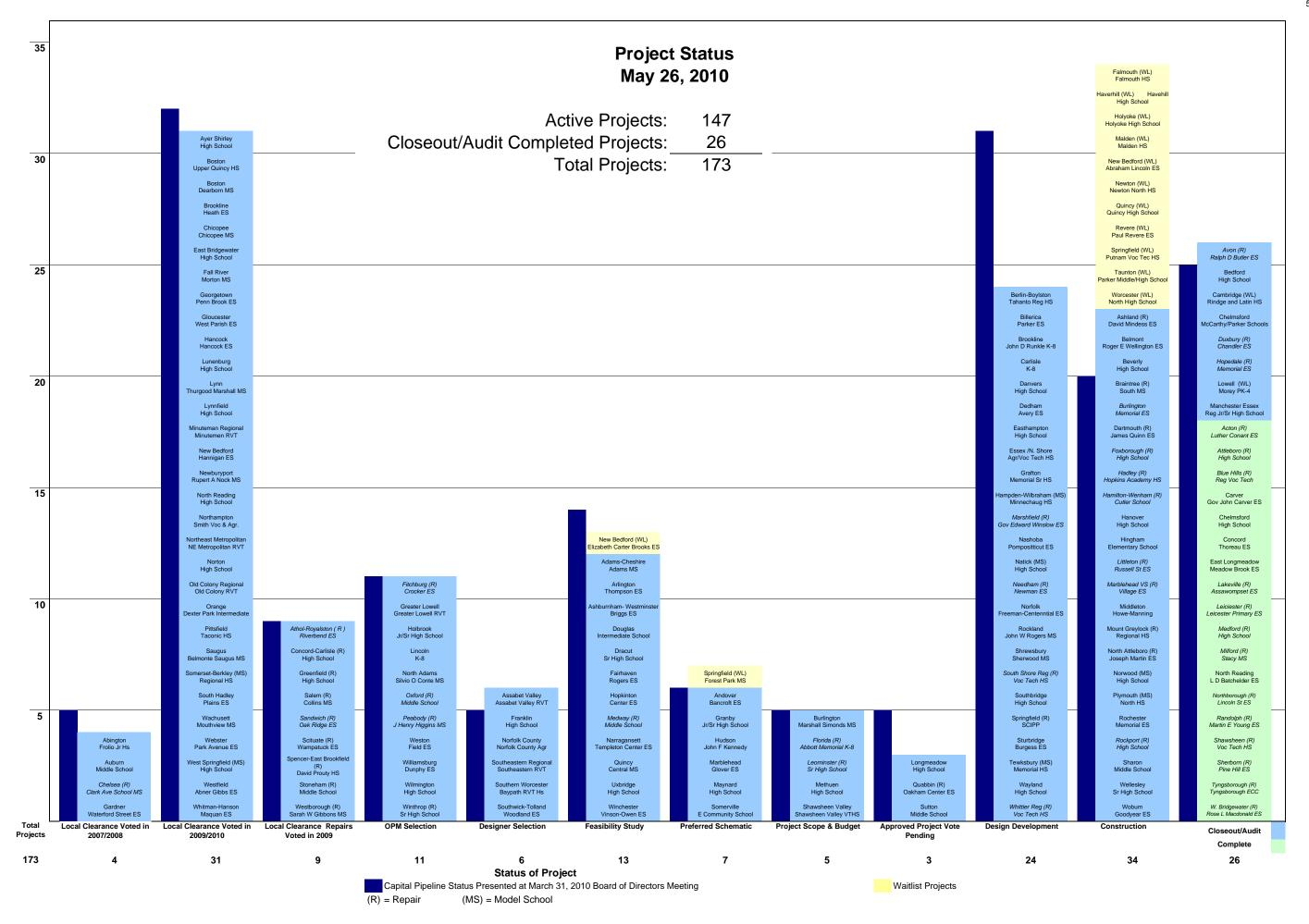
Projects that are currently in the queue for assignment and for which RFP documents are being drafted include:

District	School
Mount Greylock PS	Mt Greylock Reg. High School
Tewksbury PS	Tewksbury Memorial HS

District	School		
Shrewsbury PS	Sherwood MS		
Methuen PS	Methuen HS		
Longmeadow PS	Longmeadow HS		
Berlin-Boylston PS	Tahanto Reg HS		
Leominster PS	Leominster SHS		
Easthampton PS	Easthampton HS		
Maynard PS	Maynard HS		
Sutton PS	Sutton MS		
Somerville PS	E Somerville Community K-8		
Essex Agr. Tech PS	Essex Agr. and Tech Institute		

Attached to the Project Status report are the following:

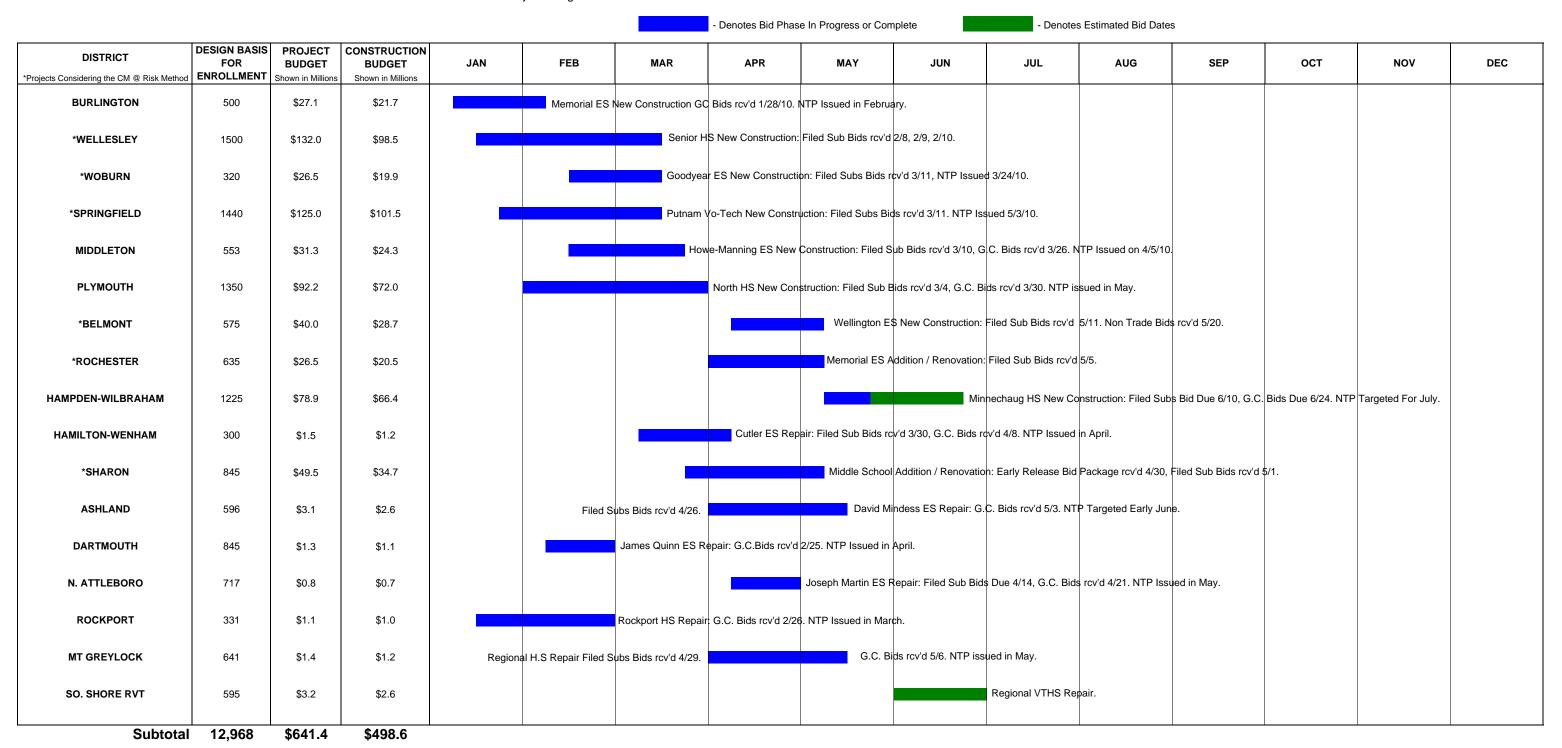
- Capital Pipeline Status Chart As indicated in the attached chart, Districts continue to make progress with their projects. The narrow solid bar indicates the number of Districts in each category as reported at the March 31, 2010, Board meeting.
- Estimated Bid Dates 2010



2010 Estimated Bid Dates

Note Bid Dates are **Estimates ONLY**. Please Contact the Districts for exact Information

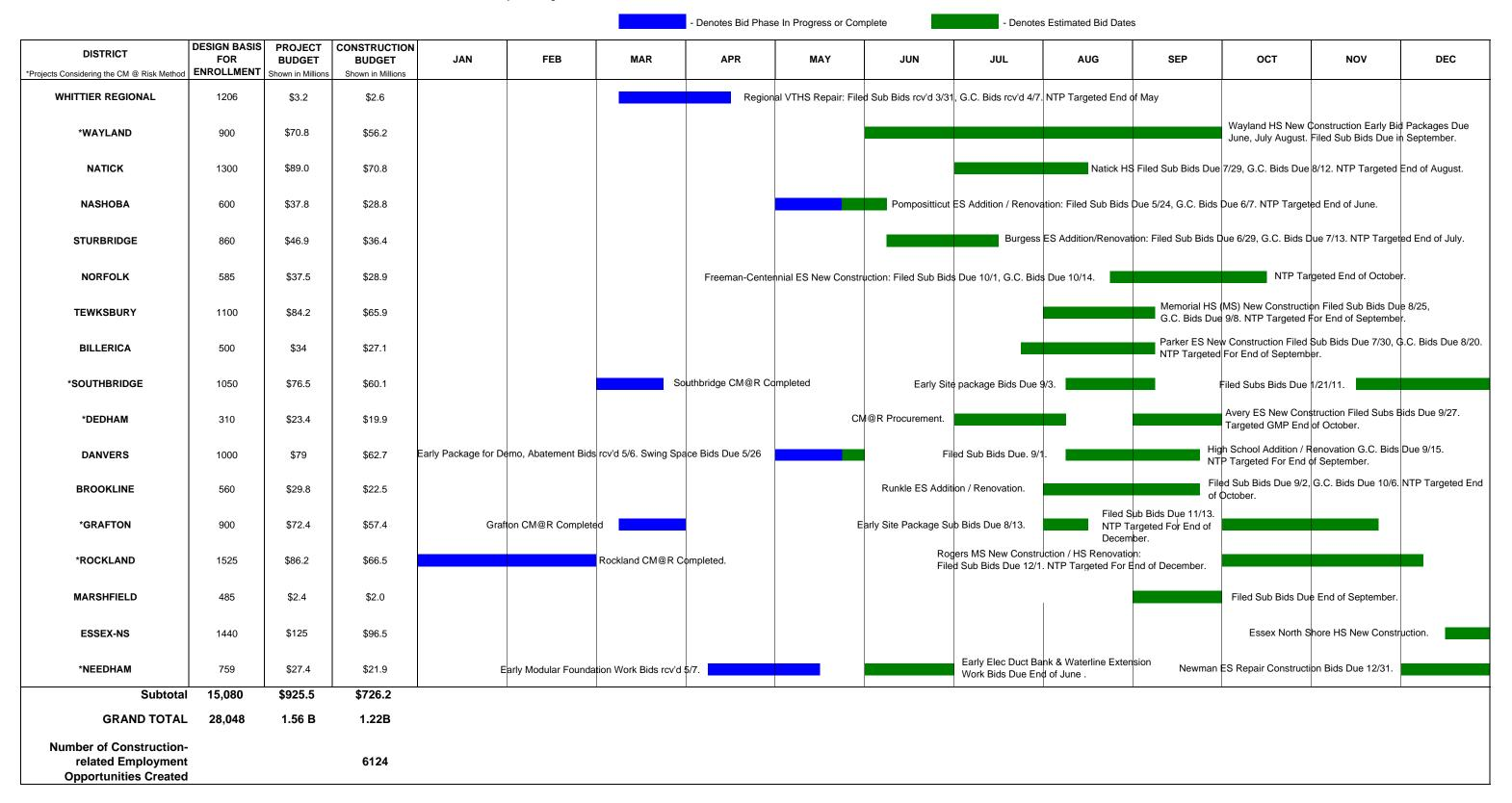
Total Project Budget denotes total District Costs and does not denote the Basis of the MSBA Total Facilities Grant.



2010 Estimated Bid Dates

Note Bid Dates are Estimates ONLY. Please Contact the Districts for exact Information

Total Project Budget denotes total District Costs and does not denote the Basis of the MSBA Total Facilities Grant.



2