### Massachusetts School Building Authority

Deborah B. Goldberg, State Treasurer and Receiver-General Chairperson

Jack McCarthy

Executive Director





# **Board Meeting**

**January 27, 2016** 



### **Table of Contents**

### Project Votes

### Audit Update

### **MSBA Updates**

CEO Report Executive Director's Report

Model School Program Update (deferred)

Project Overview Report

Recommendations for Technical Review Services Consultants | Vote

### Finance Update

Sales Tax Collection Update
Grants Payments | FY2016 YTD Updated
Debt Management Policy | Vote
Budget Update | Q2



# **Project Votes**



# Invitation to Eligibility Period | Vote

**2015 Core Program SOI Applicants** 

<u> </u>	tain oot / (pphoant
District	School
Amesbury	Amesbury ES
Arlington	Arlington HS
Belmont	Belmont HS
Blue Hills RSD	Blue Hills RTHS
Central Berkshire RSD	Wahconah RHS
Danvers	Ivan G. Smith ES
Dennis-Yarmouth RSD	Mattacheese MS
Foxborough	Mabelle M. Burrell ES
Framingham	Fuller MS
Harvard	Hildreth ES
Lexington	Maria Hastings ES
Ludlow	Chapin Street ES
Manchester Essex RSD	Memorial ES

District	School
Marblehead	Elbridge Gerry ES
Marlborough	Richer ES
Natick	John F. Kennedy MS
Northbridge	W. Edward Balmer ES
Pentucket RSD	Pentucket RHS
Shrewsbury	Beal Early Childhood Center
Springfield	Brightwood ES
Tewksbury	Louise Davy Trahan ES
Tisbury	Tisbury ES
Triton RSD	Pine Grove ES
Wareham	Minot Forest ES
West Springfield	Philip G. Coburn ES
Weymouth	Maria Weston Chapman MS



### Invitation to Commence Eligibility Period | Vote

January 2016

District	School
Belmont	Belmont High School
Harvard	Hildreth Elementary School
Lexington	Maria Hastings Elementary School
Ludlow	Chapin Street Elementary School
Manchester Essex Regional School District	Memorial Elementary School
Marlborough	Richer Elementary School
Tisbury	Tisbury Elementary School
Triton Regional School District	Pine Grove Elementary School



# Re-categorization of Previous Invitation from Feasibility Study to Eligibility Period | Vote

District	School
Braintree	East Middle School



# Invitation to Feasibility Study | Vote

District	School
Everett	George Keverian School



# PFA Accelerated Repair Program | Vote

District	School	Scope	Total Project Budget	Estimated Maximum Total Facilities Grant
Blackstone Valley RVTSD	Blackstone Valley RVTHS	Partial Roof	\$1,157,343	\$594,007
Combridge	Fletcher Maynard Academy	Boilers	\$904,457	\$391,130
Cambridge	Kennedy-Longfellow School	Roof	\$3,264,968	\$1,462,973
Chicana	Belcher ES	Roof	\$922,737	\$697,035
Chicopee	Fairview Veterans Memorial MS	Roof	\$2,889,326	\$2,176,773
Deerfield	Deerfield ES	Roof	\$2,968,985	\$1,384,370
Fairhaven	Fairhaven Hastings MS		\$870,282	\$439,701
Greenfield	Greenfield Federal Street ES		\$5,725,177	\$4,229,100
Leominster	Johnny Appleseed ES	Roof/Partial Window/Door	\$3,878,682	\$2,544,618
Middleborough	Memorial Early Childhood Center	Partial Roof	\$1,164,255	\$573,103
	Alfred J. Gomes ES	Window/Door	\$4,612,121	\$3,472,855
Na Daalfaad	Casimir Pulaski ES	Window/Door/Boiler	\$2,978,813	\$2,172,032
New Bedford	Hayden-McFadden ES	Window/Door/Boiler	\$5,585,891	\$4,230,361
	Sgt. William H. Carney Memorial Academy	Window/Door/Boiler	\$4,952,071	\$3,750,408
North Reading	E. Ethel Little School	Partial Roof	\$1,793,967	\$777,736

Continue on next slide



# PFA Accelerated Repair Program | Vote

District	School	Scope	Total Project Budget	Estimated Maximum Total Facilities Grant
Outrou	Beechwood Knoll ES	Roof/Window/Door	\$4,736,236	\$2,924,178
Quincy	Merrymount ES	Roof	\$2,015,909	\$1,188,550
	Daniel B. Brunton School	Window/Door	\$2,662,470	\$2,010,491
On violatia lat	Mary M. Walsh School	Window/Door	\$2,646,869	\$2,006,269
Springfield	Springfield Public Day HS	Window/Door	\$1,690,808	\$1,260,947
	STEM Middle Academy	Partial Roof	\$2,103,396	\$1,599,839
Tourston	Edmund Hatch Bennett School	Roof/Window/Door	\$4,749,008	\$3,276,139
Taunton	Joseph H. Martin MS	Roof/Window/Door	\$6,667,292	\$4,590,553
West Bridgewater	Spring Street ES	Roof	\$1,339,458	\$673,667
	Flagg Street School	Window/Door	\$4,336,844	\$3,073,928
\\\\\\\\\\\\\\\\\\\\\\\\\\\\\\\\\\\\\\	Francis J. McGrath ES	Window/Door	\$1,812,614	\$1,146,363
Worcester	Grafton Street School	Boiler/Window/Door	\$4,569,125	\$3,226,002
	Jacob Hiatt Magnet School	Window/Door	\$2,334,988	\$1,551,322

Total \$85,334,092 \$57,424,450



# Preferred Schematic Design | Vote

District	School	Project Scope	Estimated Total Construction	Estimated Total Project Costs
Needham	Hillside Elementary School	New	\$46,198,535	\$62,369,698
Stoughton	Stoughton High School	New	\$96,545,336	\$121,045,054
		Total	\$142,743,871	\$183,414,752

www.MassSchoolBuildings.org



### Preferred Schematic Design | Needham

### **Hillside Elementary School**

- Year Opened: 1961
- Current Grade Configuration: K-5
- Agreed Upon Grade Configuration: K-5
- Agreed Upon Enrollment: 430 students
- Proposed Scope of Project: New Construction of the Hillside Elementary School on the Central Avenue site
- Existing Square Footage: 47,197 gsf
- Proposed Square Footage: 90,927 gsf
- Estimated Total Construction Cost of Preferred Schematic: \$46,198,535



### Preferred Schematic Design | Stoughton

### **Stoughton High School**

- Year Opened: 1923
- Current Grade Configuration: 9-12
- Agreed Upon Grade Configuration: 9-12
- Agreed Upon Enrollment: 1,065 students
- Proposed Scope of Project: New Construction of the Stoughton High School on the existing site
- Existing Square Footage: 216,000 gsf
- Proposed Square Footage: 214,860 gsf
- Estimated Total Construction Cost of Preferred Schematic: \$96,545,336



# Project Scope and Budget | Vote

District	School	Project Scope	Total Project Budget	Estimated Maximum Total Facilities Grant
Billerica	Billerica Memorial High School	New	\$175,997,289	\$72,127,499
Granby	West Street Elementary School	Add/Reno	\$34,208,975	\$16,867,064
Minuteman Regional Vocational Technical School District	Minuteman Technical High School	New	\$144,922,480	\$44,139,213
Mount Greylock RegionalSchool District	Mount Greylock Regional School	Add/Reno	\$64,737,706	\$32,491,074

Total \$419,866,450 \$165,624,850



### Project Scope and Budget | Billerica

### **Memorial High School**

- Year Opened: 1954
- Current Grade Configuration: 9-12
- Agreed Upon Grade Configuration: 8-12
- Agreed Upon Enrollment: 1,610 students
- Scope of Project: Replacement of the existing Billerica Memorial High School on the existing site
- Existing Square Footage: 396,660 gsf
- Proposed Square Footage: 325,191gsf
- District Total Project Budget: \$175,997,289
- Estimated Basis Total Facilities Grant: \$126,890,970
- Reimbursement Rate\*: 56.99%
- Estimated Maximum Total Facilities Grant: \$72,127,499

<sup>\*</sup> The MSBA has provisionally included two (2) incentive points for energy efficiency, subject to the District meeting certain sustainability requirements for the project. If the District does not meet the requirements for the energy efficiency, the District will not qualify for these incentive points, and the MSBA will adjust the reimbursement rate accordingly.



### Project Scope and Budget | Granby

### **West Street Elementary School**

- Year Opened: 1941
- Current Grade Configuration: PK-3
- Agreed Upon Grade Configuration: PK-6
- Agreed Upon Enrollment: 430 students
- Scope of Project: Addition and renovation project at the existing East Meadow School that will relocate PK-3 students currently attending the existing West Street Elementary School and combine grades PK-6 at the East Meadow School

- Existing Square Footage (both buildings): 44,139 gsf
- Proposed Square Footage: 68,760 gsf
- District Total Project Budget: \$34,208,975
- Estimated Basis Total Facilities Grant: \$26,508,037
- Reimbursement Rate\*: 63.63%
- Estimated Maximum Total Facilities Grant: \$16,867,064

<sup>\*</sup> The MSBA has provisionally included two (2) incentive points for energy efficiency, subject to the District meeting certain sustainability requirements for the project. If the District does not meet the requirements for the energy efficiency, the District will not qualify for these incentive points, and the MSBA will adjust the reimbursement rate accordingly.



# Project Scope and Budget | Granby

### **West Street Elementary School**





### Project Scope and Budget | Minuteman RSD

### Minuteman RVTHS

Year Opened: 1975

Current Grade Configuration: 9-12

Agreed Upon Grade Configuration: 9-12

Agreed Upon Enrollment: 628 students

Scope of Project: New construction of the Minuteman RVTHS on the existing site

Existing Square Footage: 330,000 gsf

Proposed Square Footage: 257,745 gsf

District Total Project Budget: \$144,922,480

Estimated Basis Total Facilities Grant: \$98,635,112

Reimbursement Rate\*: 44.75%

Estimated Maximum Total Facilities Grant: \$44,139,213

<sup>\*</sup> The MSBA has provisionally included one (1) incentive point for the Construction Manager at Risk construction delivery method, subject to the District receiving approval from the Office of the Inspector General to utilize this method. The MSBA also has provisionally included two (2) incentive points for energy efficiency, subject to the District meeting certain sustainability requirements for the project. If the District does not receive approval for the Construction Manager at Risk delivery method and/or does not meet the requirements for the energy efficiency, the District will not qualify for these incentive points, respectively, and the MSBA will adjust the reimbursement rate accordingly.



### Project Scope and Budget | Minuteman RSD

### **Minuteman RVTHS**







## Project Scope and Budget | Mt. Greylock RSD

### Mt. Greylock Regional High School

Year Opened: 1960

Current Grade Configuration: 7-12

Agreed Upon Grade Configuration: 7-12

Agreed Upon Enrollment: 535 students

Scope of Project: Addition/Renovation at the existing site

Existing Square Footage: 177,404 gsf

Proposed Square Footage: 132,800 gsf

District Total Project Budget: \$64,737,706

Estimated Basis Total Facilities Grant: \$54,442,149

Reimbursement Rate\*: 59.68%

Estimated Maximum Total Facilities Grant: \$32,491,074

<sup>\*</sup> The MSBA has provisionally included two (2) incentive points for energy efficiency, subject to the District meeting certain sustainability requirements for the project. If the District does not meet the requirements for the energy efficiency, the District will not qualify for these incentive points, and the MSBA will adjust the reimbursement rate accordingly.



# **Audit Update**



### **Audit Status Update**

# Today's Vote Completed Projects Completed Projects Projects Currently Submitting for Reimbursement 788 0 2\* 0\* 3\* Approx.

\$15.7 billion of costs

submitted and audited

\$13 million

of costs

to be

submitted\*\*

costs

submitted and

audited

<sup>→ \$1.4</sup> billion in audit savings

<sup>\*</sup> Grant Conversion

<sup>\*\*</sup>Estimated based on Total Project Budgets from executed funding and submitted costs as of January 14, 2016.



# Audit Status Update

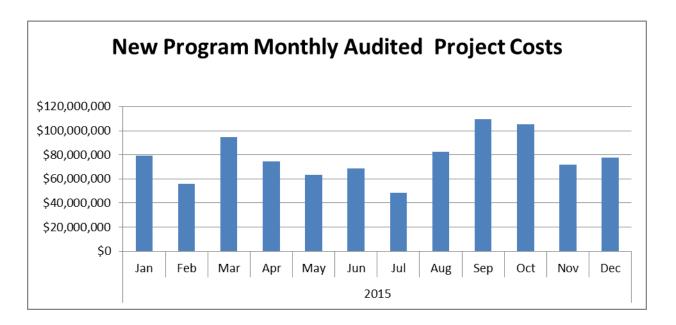
New Program  Completed Projects	■ Today's Vote	Projects Currently Submitting for	Estimated Costs Remaining	
		Reimbursement		
308	9	220		
\$2.26 billion of costs  submitted and audited		\$3.72 billion of costs submitted and audited	Approx. \$1.35 billion of costs to be submitted*	

<sup>\*</sup>Estimated based on Total Project Budgets from executed funding agreements and submitted costs as of January 14, 2016.



### New Program | Monthly Audited Project Costs

- Rolling 12 month submitted costs monthly average of \$77.6 million
- Total 12 Month Audited Costs = \$932 million





# New Program | Closeout Audits

### **Today's Vote: Exhibit D, Approval of Final Audits**

District	School Name	MSBA Cx	Reimb. Rate	Total Project Budget	Final Costs Submitted	Basis for Final Total Facilities Grant	Final Total Facilities Grant
Barnstable	Barnstable United Elementary	Х	38.74%	\$1,162,490	\$1,106,322	\$1,066,521	\$413,170
Fall River	Morton Middle	Х	80.00%	\$51,997,530	\$53,162,548	\$43,443,276	\$34,754,621
Gardner	Gardner High	Х	78.95%	\$3,648,052	\$3,501,301	\$3,358,121	\$2,651,237
Hatfield	Smith Academy	Х	50.58%	\$2,318,019	\$1,385,262	\$1,330,713	\$673,075
Longmeadow	Longmeadow High	Х	51.84%	\$78,428,280	\$85,445,249	\$60,084,474	\$31,147,791
Nashoba Valley Tech	Nashoba Valley Tech H S	Х	52.26%	\$1,690,938	\$1,497,060	\$1,495,947	\$781,782
Springfield	Dryden Memorial Elementary	Х	100.00%	\$15,051,832	\$13,992,664	\$10,644,828	\$10,644,828
Stoughton	West Elementary	Х	54.16%	\$1,370,017	\$850,802	\$739,413	\$400,466
Swampscott	Hadley	NA	45.32%	\$500,000	\$499,977	\$489,977	\$222,058
			TOTAL	\$156,167,158	\$161,441,185	\$122,653,270	\$81,689,028



# **MSBA Updates**

- CEO Report
- Executive Director's Report
- Model School Program Update (deferred)
- Project Overview Report
- Recommendations for Technical Review Services Consultants | Vote



# **Assessing Internal Process**

### **Model School Program**

- RFQ for model designs
- Update Program Process based on Task Force recommendations

### **School Survey 2016**

- RFR available Feb 3, 2016
- Responses Due Feb 19, 2016
- Aiming for Board approval at March 30 meeting

### **New Website page on Education Plan**

In final review and testing at this time



# **MSBA Updates**

- CEO Report
- Executive Director's Report
- Model School Program Update (deferred)
- Project Overview Report
- Recommendations for Technical Review Services Consultants | Vote



### Project Visits and Local Votes

- Since the November 18, 2015 Board meeting, the MSBA has visited 22 projects.
- Three Districts have voted affirmatively to appropriate full project funds.

	Local Votes		
Athol-Royalston RSD Brookline Chelsea Chicopee Gloucester Haverhill Holbrook Lunenburg	Lynn Milford New Bedford Newton North Adams North Middlesex RSD Northborough	Peabody Plymouth Wachusett RSD West Bridgewater Winchester Winthrop Worcester County RSD	Full Project Funds Hopkinton Narragansett Carver



# **Project Visits**

### **Upcoming site visits anticipated in February, March, and April:**

	Project Visits	
Abington Chelsea Concord-Carlisle RSD Georgetown (M/HS) Georgetown (Penn Brook ES) Gloucester	Haverhill Holbrook Lynn Milford Newton	Northborough Peabody Plymouth Wachusett RSD Winthrop



### **Project Milestones**

 Since the November 18, 2015 Board meeting, the MSBA has attended four project milestone celebrations.

### **Ribbon Cutting Ceremonies**

- Worcester County RSD, Bay Path RVTHS
- North Adams, Colegrove Park Elementary School

### **Groundbreaking Ceremony**

Abington, Abington Middle/High School

### **Dedication**

 Concord-Carlisle, Concord-Carlisle High School



Executive Director Jack McCarthy joins officials, and project supporters at the Ground Breaking Ceremony for Abington Middle/High School on November 22, 2015.



# **MSBA Updates**

- CEO Report
- Executive Director's Report
- Project Overview Report
- Model School Program Update (deferred)
- Recommendations for Technical Review Services Consultants | Vote



# Summary of Bid Data

Year	Number of Projects	Design Basis for Enrollment	Project Budget	Construction Budget
2015	13	10,204	\$814.4 M	\$640.7 M
2016	12	7,185	\$712.8 M	\$586.3 M
Totals	25	17,389	\$1.53 B	\$1.23 B

Note: These numbers are based on preliminary information received from the District and are subject to further review and calculation.

### **Anticipated Bids in 2016:**

- January N/A
- February Boston (CMR), Westborough (CMR)



### Construction Estimate vs. 2015 Bid Amount

### **Core Program**

• Of the 13 bids and/or executions of a GMP in 2015, 13 have been reported to date.

Of the 13, ten bids came in within the estimated budget.

District	School	Scope	Project Type	Bid Date	Constructio n Estimate	Bid Amount	Variance from Construction Estimate	Reim. Rate	Potential Grant Variance *
Gloucester	West Parish ES	New	CMR	Jan-15	\$29,995,466	\$29,995,466	\$0	59.73%	\$0
Milford	Woodland ES	New	CMR	Jan-15	\$48,381,844	\$48,375,101	-\$6,743	59.94%	\$4,042
Georgetown	Georgetown MS/HS	Repair	DBB	Mar-15	\$5,861,090	\$5,407,622	-\$453,468	52.13%	\$236,393
Winthrop	Winthrop MS/HS	New	CMR	Apr-15	\$63,542,179	\$63,542,179	\$0	59.97%	\$0
Northborough	Lincoln St. ES	Add/Reno	DBB	May-15	\$18,224,600	\$18,450,000	\$225,400	52.88%	\$0
North Middlesex RVTHS	North Middlesex RVTHS	New	DBB	May-15	\$68,829,726	\$64,995,000	-\$3,834,726	60.63%	\$2,324,994
Plymouth	Plymouth SHS	New	DBB	Jul-15	\$83,765,059	\$84,925,700	\$1,160,641	53.37%	\$0
Haverhill	Caleb Dustin Hunking ES	New	CMR	Jul-15	\$49,998,830	\$49,544,770	-\$454,060	78.93%	\$358,390
Abington	Frolio MS	New	DBB	Oct-15	\$77,210,111	\$76,890,000	-\$320,111	58.97%	\$188,769
New Bedford	Taylor School/Sea Lab	Add/Reno	DBB	Nov-15	\$8,769,008	\$8,965,000	\$195,992	90.00%	\$0
Chelsea	Clark Ave MS	New	CMR	Nov-15	\$46,046,367	\$46,046,367	\$0	80.00%	\$0
Scituate	Gates IS	New	DBB	Dec-15	\$61,980,444	\$52,596,800	-\$9,383,644	44.06%	\$4,134,434
Holbrook	Holbrook Jr-Sr HS	New	CMR	15-Dec <b>Totals</b>	\$80,640,040 <b>\$643,244,764</b>	\$78,135,643 <b>\$627,869,648</b>	-\$2,504,397 <b>-\$15,375,116</b>	69.12%	\$1,731,039 <b>\$8,978,061</b>

<sup>\*</sup>These numbers are based on preliminary information received from the district and are subject to further review and calculation.

<sup>\*\*</sup>The construction estimate and bid amount do not include pre-construction services and alternatives.



# Construction Estimate vs. 2015 Bid Amount

### 2014 Accelerated Repair Program

- 86% of the 37 reported projects came in within the estimated budget
- Bidding of the remaining projects is anticipated in February 2016



# MSBA Updates

- CEO Report
- Executive Director's Report
- Model School Program Update (deferred)
- Project Overview Report
- Recommendations for Technical Review Services Consultants | Vote



# Finance Update

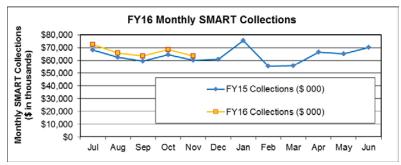
- Sales Tax Collection Update
- Grants Payments | FY2016 YTD Updated
- Debt Management Policy | Vote
- Budget Update | Q2

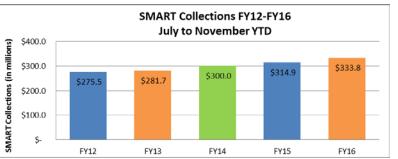


### FY2016 SMART Collections Update

	Jul	Aug	Sep	Oct	Nov	Dec	Jan	Feb	Mar	Apr	May	Jun	YTD
FY15 (\$ 000)	68,214	62,366	59,553	64,652	60,072	60,703	75,691	55,434	55,661	66,538	65,063	70,163	764,110
FY16 (\$ 000)	72,473	65,832	63,453	68,475	63,558								333,791
Change (\$ 000)	4,259	3,466	3,900	3,824	3,486								18,934
% Change	6.2%	5.6%	6.5%	5.9%	5.8%								

- FY16 SMART collections through November were approximately \$18.9 million (6.0%) greater than FY15 collections during the same period.
- Collections through November for each of the most recent three fiscal years have exhibited average yearover-year growth of 4.9%.







# Finance Update

- Sales Tax Collection Update
- Grants Payments | FY2016 YTD Updated
- Debt Management Policy | Vote
- Budget Update | Q2

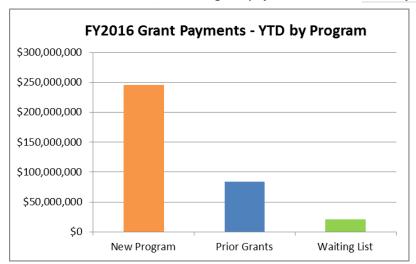


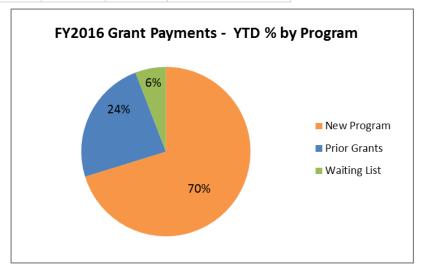
# Grant Payments | FY2016 YTD Update

### FY2016 YTD Grant Payments Summary\*

Program	Gr	ant Payments	# Projects	# Districts	% of FY16 Payments
New Program	\$	246,227,953	142	97	70%
Prior Grants	\$	83,857,227	106	75	24%
Waiting List	\$	20,561,882	29	22	6%
	\$	350,647,062	277	165	

<sup>\*</sup> Reflects grant payment data as of January 7, 2016.





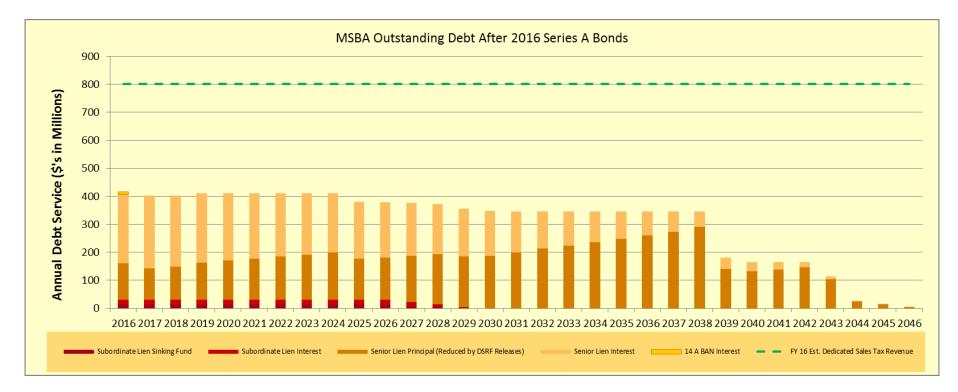


# Finance Update

- Sales Tax Collection Update
- Grants Payments | FY2016 YTD Updated
- Debt Management Policy | Vote
- Budget Update | Q2



## Debt Management Policy | Vote





# Finance Update

- Sales Tax Collection Update
- Grants Payments | FY2016 YTD Updated
- Debt Management Policy | Vote
- Budget Update | Q2



# Budget Update | Q2

### **MSBA Administrative Operations and Grant Programs Budget**

	FY 15						FY 16				
Expense Category		FY15 Budget	FY	715 Expenditures (7/1-6/30)	% Expende d (FY15 Budget)		FY16 Budget		FY16 YTD Expenditures 7/1-12/31	% (FY16 Budget)	
Total Administrative Expense Budget [6]	\$	8,916,623	\$	7,052,793	79.1%	\$	8,480,608	\$	3,987,935	47.0%	
Other Post Employment Benefits (OPEB) [7]	\$	100,000	\$	100,000	100.0%	\$	100,000	\$	-	0.0%	
Total Capital Program Professional Support Services	\$	8,710,000	\$	7,152,778	82.1%	\$	10,699,684	\$	3,987,422	37.3%	
Arbitrage Rebate <sup>[10]</sup>	\$	1,500,000	\$	1,226,558	81.8%	\$	-	\$	11,842,422	n/a	
Grant Program											
Prior Grants <sup>[11]</sup>	\$	197,511,285	\$	197,946,924	100.2%	\$	185,093,670	\$	83,857,227	45.3%	
Waiting List <sup>[12]</sup>	\$	42,131,684	\$	26,534,249	63.0%	\$	25,489,887	\$	20,561,882	80.7%	
New Program Grants <sup>[13]</sup>	\$	610,598,153	\$	544,518,569	89.2%	\$	585,000,000	\$	234,812,904	40.1%	
Total Grant Program	\$	850,241,122	_	768,999,742	90.4%	\$	795,583,557	\$	339,232,013	42.6%	
Grand Total - Operating Budget	\$	869,467,745	\$	784,531,871	90.2%	\$	814,863,849	\$	359,049,792	44.1%	



# Budget Update | Q2 (Cont.)

### Capital Pipeline - Project Related Support Services Detail

	FY	′15 Budget		FY15 penditures (7/1-6/30)	% Expended (FY15 Budget)	FY
Commissioning Consultants <sup>[1]</sup> Project Management Services <sup>[2]</sup> Architectural Services <sup>[3]</sup> Cost Estimating Services <sup>[4]</sup> Audit & Other Compliance <sup>[5]</sup>	\$ \$ \$ \$	4,000,000 2,300,000 650,000 200,000 50,000	\$ \$ \$ \$	4,150,823 1,519,176 371,594 1,384	103.8% 66.1% 57.2% 0.7% 0.0%	\$ \$ \$ \$
Capital Program Information Systems <sup>[6]</sup> Cost of Issuance <sup>[7]</sup> Needs Survey <sup>[8]</sup> Other <sup>[9]</sup> Legal <sup>[10]</sup>	\$ \$ \$ \$	135,000 1,000,000 - 250,000 125,000	\$ \$ \$ \$ \$ \$	176,504 932,954 - 344 -	130.7% 93.3% NA 0.1% 0.0%	\$ \$ \$ \$ \$
Capital Program Support Services	\$	8,710,000	\$	7,152,778	82.1%	\$ ^

FY	′16 Budget	Ex	Y16 YTD penditures 7/1-12/31)	% of FY16 Budget		
\$	3,800,000	\$	1,516,347	39.9%		
\$	1,250,000	\$	579,761	46.4%		
\$	680,000	\$	241,709	35.5%		
\$	100,000	\$	-	0.0%		
\$	-	\$	-	n/a		
\$	43,184	\$	3,388	7.8%		
\$	2,650,500	\$	1,646,217	62.1%		
\$	2,000,000	\$	-	0.0%		
\$	176,000	\$	-	0.0%		
\$	-	\$	-	n/a		
\$	10,699,684	\$	3,987,422	37.3%		