Massachusetts School Building Authority

James MacDonald

Chief Executive Officer

Deborah B. Goldberg, State Treasurer and Receiver-General Chairperson

John K. McCarthy Executive Director



MSBA Contractor Roundtable



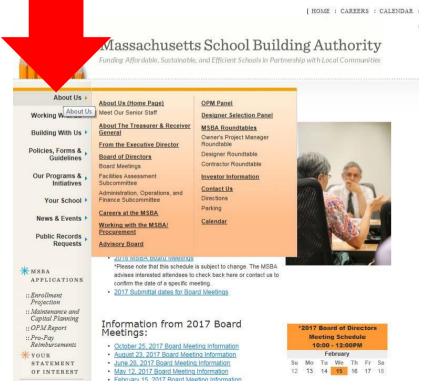
Agenda overview

- MSBA Capital Pipeline
 - New Business
 - 2018 Bid Schedule
- School Construction Costs
 - Website Information
 - Status of CMR Meetings
 - Construction Cost Cap
- Discussion
 - MSBA Post Occupancy Pilot
 - Upcoming Meeting's



Forecasting School Construction Opportunities

MSBA Board Meeting Agenda





February 15, 2017 Board Meeting Information



Long Term Look Ahead



Exhibit B

Invitation to Feasibility Study

Agreed Upon Enrollment between the District and MSBA

"Agreed Upon Study Enrollments and Grade Configurations between the District and MSBA

| District School | | Age of Existing Building | Grade Configuration(s) | Agreed Upon Enrollment(s) | Existing Square Footage |
|-----------------|--------------------------------------|-----------------------------------|--|---------------------------|----------------------------|
| Arlington | ngton Arlington High School | | *9-12 | 1,755 | 378,620 |
| Framingham | Fuller Middle School | 1958 | 10-8 | *630 | 198,000 |
| Marblehead | Elbridge Gerry Elementary School | 1908 | "K-3 (combined Gerry and Coffin Elementary Schools) "K-3 (combined Gerry, Coffin, and Bell Upper Elementary Schools) | **160 **450 | 17,000 |
| Shrewsbury | Beal Early Childhood Center | "K-1 (current configuration) "K-4 | | **750 **790 | 32,100 |
| Springfield | Brightwood Elementary School | 1898 | 16.5 | *395 | 55,473 |
| Tewksbury | Louise Davy Trahan Elementary School | 1952 | **3-4 (current configuration) **3-4 (District-wide) **2-4 (District-wide) | **265 **626 **790 | 40,000 |
| Wareham | Minot Forest Elementary School | 1986 | "34 (ourrent configuration) "K-4 | **405 **1,020 | 64,600 |



Nearer Term Forecast

· Recommendation for Preferred Schematic Design

| District | School | Scope | Estimated Total Construction | Estimated Total Project Costs |
|--|--|-------------------|---------------------------------|----------------------------------|
| Blue Hills Regional School District | Blue Hills Regional Technical School | Limited Repair | \$71,665,900 | \$86,460,000 |
| Braintree | East Middle School | Add/Reno | \$67,869,363 | \$83,143,498 |
| Cape Cod Regional Vocational Technical School District | Cape Cod Regional Technical High School | New | \$113,131,000 | \$141,414,000 |
| Ipswich | Winthrop Elementary School | New | 9 497 | \$66,687,466 |
| Lexington | Marie Hastings Elementary School | New | 7 | \$61,737,630 |
| Saugus | Saugus School | New | | \$160,860,953 |
| Triton Regional School District | Pine Grove Elementary School | Limit Repair | | \$34,003,758 |
| Westport | Westport Middle School | New | | \$95,230,390 |
| | M 3002 | Totals | 3 | \$729,537,695 |

- · Discussion on City of Somerville Poverty Factor
- Invitation to Project Scope and Budget Estimated Maximum Total Fac \$216,807,595

| District | School | Scope | Total Project Budget | Estimated Maximum Total Facilities Grant | | |
|------------|-------------------------|----------|-------------------------|--|--|--|
| years. | Pickering School | New | \$83,661,513 | \$41,758,421 | | |
| Lynn | West Lynn Middle School | New | \$104,590,019 | \$55,342,186 | | |
| Somerville | Somerville High School | Add/Reno | \$255,982,704 | \$119,706,988 | | |
| | th. | Totals | \$444,234,236 | \$216,807,595 | | |


District: Cape Cod Regional Vocational Technical School District School Name: Cape Cod Regional Technical High School

Recommended Category: Preferred Schematic February 8, 2017

Recommendation

That the Executive Director be authorove the Cape Cod Regional Vocational

| MSBA Board Votes | |
|--|---|
| Invitation to Eligibility Period | January 14, 2015 |
| Invitation to Feasibility Stud | September 30, 2015 |
| Preferred Schematic Authorization | On February 15, 2017 Board agenda |
| Project Scope & Budget Authorization | District is targeting Board authorization on August 23, 2017 |
| Feasibility Study Reimbursement Rate (Incentives points are not applicable) | 42.20% |





Short Term Forecast

Invitation to Project Scope and Budget - Estimated Maximum Total Facilities Grants of \$216,807,595

| District | School | Scope | Total Project Budget | Estimated Maximum Tota Facilities Gran | | |
|------------|-------------------------|----------|-------------------------|--|--|--|
| 17.700 | Pickering School | New | \$83,661,513 | \$41,758,421 | | |
| Lynn | West Lynn Middle School | New | \$104,590,019 | \$55,342,186 | | |
| Somerville | Somerville High School | Add/Reno | \$255,982,704 | \$119,706,988 | | |
| | - | Totals | \$444,234,236 | \$216,807,595 | | |



New Pickering Middle School:

The District has provided a Total Project Budget of \$83,661,513 for the School, which includes an estimated construction cost of \$66,693,697 (\$508/sq. ft.). The Estimated Basis of Total Facily of total building cost, construction cost of \$312/sq. ft., costs associated with mailing and square footage, costs associated with land and property acquisition, and owner's and contingency costs.

| New Pickering Middle St. roject Scop | e and Budget Agreement |
|--------------------------------------|------------------------|
| Enrollment: 652 | District's Proposed |
| Proposed Total Square Feet: 131,295 | Project Budget |
| Designt Dudget | \$70,206,022 |



MSBA Estimated Bid Schedule

2018 ESTIMATED BID DATES

Note bid dates are Estimates ONLY. Please contact Districts for exact information.

Total Project Budget denotes total District costs and does not denote the basis of the MSBA Total Facilities Grant.

| District | Enrollmen | nt Project Budget | Start | | Construct Budget | Notes | Oct '17 | Nov '17 | | Dec '17 | Jan ' | 10 | Feb '18 | Mar '18 | Apr '18 | | May '18 | Jun '18 | Jul '18 | Aug '18 | Sep '18 | Oct '18 | Nov '18 | Dec '18 |
|--------------------------------|-----------|-------------------|-----------------|----------------|---------------------|------------------------------------|---------|---------|-------------|-----------|------------------|-----------|-------------|--------------|---------|--------------|----------------|--------------|---------|---------|---------|---------------------|---------|-----------------|
| inuteman Reg. | 628 | \$ 144.9 | Mon | | | GMP targeted: | | | | teman Reg | | | | Iviar 18 | Apr 18 | | viay 18 | Jun 18 | Jul 18 | Aug 18 | Sep 18 | OCT 18 | NOV 18 | Dec 18 |
| chool District | 020 | | 11/20/17 | | | February 2018 | | 11/20 | | 12/12 | ionai vo | | 2/5 | | | | | | | | | | | |
| Newton | 480 | \$ 49.0 | Wed 11/29/17 | | \$ 36.2 | GMP targeted: February 2018 | | 11/ | Ne /29 = | | oot Elem 2/27 | entary Sc | hool 2/8 | | | | | | | | | | | |
| ∕Iillis | 515 | \$ 52.8 | | Wed 3/28/18 | \$ 42.6 | GMP targeted: March 2018 | | | | | 1/9 = | | | | 3/28 | | | | | | | | | |
| Triton | 415 | | | Wed 3/28/18 | \$ 30.2 | GMP targeted: March 2018 | | | | | | | Pine Grove | Elementary : | 3/28 | | | | | | | | | |
| Blue Hills Regional Voc ech | 900 | | Fri 3/30/18 | | \$ 70.5 | GMP targeted: September 2018 | | | | | | | | 3/30 | | 4/27 | | Blue Hills F | VTHS | | 9/14 | | | |
| omerville | 1590 | | Thu 4/19/18 | | \$ 199.0 | GMP targeted: June 2018 | | | | | | | | | 4/19 | | merville High | | 6/27 | | | | | |
| Braintree | 1180 | \$ 83.5 | | Wed 6/27/18 | \$ 67.7 | GMP targeted: June 2018 | | | | | | | | | | Bra 5/1 = | aintree East I | Aiddle Schoo | | | | | | |
| augus | 1360 | | | Wed 6/27/18 | \$ 127.7 | GMP targeted: June 2018 | | | | | | | | | | | Sai | igus High Sc | | | | | | |
| Cape Cod Regional Tech | 650 | | Mon 10/1/18 | | | NTP targeted: November 2018 | | | | | | | | | | | | ,,,,, | | | 10/1 | Cape C | | → 11/30 1/30 |
| Middleborough | 720 | | Thu 10/11/18 | | | NTP targeted: November 2018 | | | | | | | | | | | | | | | 10 | Middleborou 0/11 | | |
| Total | 8438 | \$ 1,102.2 | | | \$ 880.2 | | | | | | | | | | | | | | | | | | | |

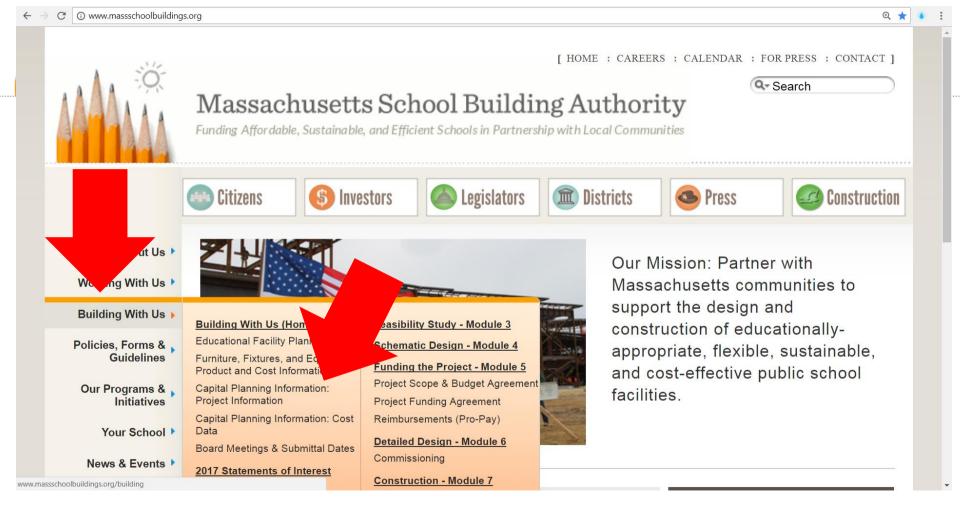
CMR Project

1/22 \$\infty 3/31

2/21

2/24

DBB Project









Massachusetts School Building Authority

Funding Affordable, Sustainable, and Efficient Schools in Partnership with Local Communities

About Us >

Working With Us

Building With Us

Policies, Forms & , Guidelines

Our Programs & Initiatives

Your School

News & Events >

Public Records Requests



- :: Enrollment Projection
- :: Maintenance and Capital Planning
- :: OPM Report
- :: Pro-Pay Reimbursements



Capital Planning Data & Information: Project Information

The MSBA has prepared the following information to gauge and track the progress of SOIs that have been invited into the MSBA's Capital Pipeline:

Project Information:

Capital Planning Overview Report

Capital Planning Project Overview Report [PDF] The Project Overview Report presents status and recent activity associated with obtaining local vote authorizations, design enrollment information, and selection of an Owner's Project Manager (OPM), Designer, and Commissioning Consultant for each project in the Manager (OPM), Designer, and Commissioning Consultant for each project in the Manager (OPM), Designer, and Commissioning Consultant for each project in the Manager (OPM). The Master District Status List and the Construction Status Report are at least updated for the October 25, 70 minutes.

Capital Pipeline Stat

Capital Pipeline Status

apital Pipeline Status Chart provides the status of SOIs categorized in the North Board of Directors meeting

apital Pipeline Status Chart provides the status of SOIs categorized in the North Board of Directors meeting

Estimated Bid Schedule

Estimated Bid Schedule [PDF] This schedule provides information regarding completed and upcoming bid packages for 2017 and 2018. The information contained in the chart was updated for the October 25, 2017 Board Meeting. The dates included in the chart are estimates only and reviewers should contact the District for the most current information.

Consultant/Contractor Status Report

Consultant/Contractor Status [PDF] This chart provides information regarding the District,

Building With Us (Home Page)

- Educational Facility Planning
- Furniture, Fixtures, and Equipment Product and Cost Information
- Capital Planning Information: Project Information
- Capital Planning Information: Cost Data
- Board Meetings & Submittal Dates



Defining MSBA's Post-Occupancy Mission:

"To visit some number of MSBA-funded Core Program projects which have been in operation for a minimum number of years to observe that buildings are functioning and performing as designed".

Who?

When?

What?

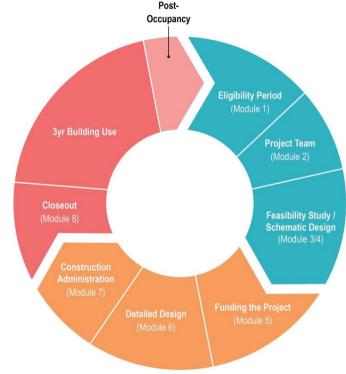
How?



Life-cycle of an MSBA Core Program Project

When/where does Post-Occupancy fit within the MSBA process?

- Serves as an appropriate follow-up
- Buildings are lived-in
- Experienced several seasons





Main Areas of Focus: (What information will be collected?)

- General Information, incl. Enrollment
- Building Interior & Exterior
- Facility Operation & Performance
- Program
 - Are spaces being utilized as designed and programmed?;
 - Number and use of classrooms, use of breakout spaces, maker-spaces, computer labs, etc.
 - Have spaces been re-purposed?;
 - Does the special education layout align with the approved?;



How will the Information Collected?:

- District Interviews with Site/ Building Walk-throughs
- Rely on Existing Information
- Create Eventual Reports
- Collection Tool: Web-based Application



Web-based Application Collection Tool

| | GENERAL INFORMATION | SITE & CIRCULATION | BUILD EXTER | | | BUILDING INTERIOR | | SYSTEMS |
|---|------------------------|---|---------------------|------|-----|----------------------|---------|-------------|
| Γ | BUILDING SYSTEMS | | | | | , | Notes/O | bservations |
| | Technology | Is the District satisfied wit overall buildings techno | | OYes | ONo | | | |
| | | Is the District satisfied wit technology in areas of instruction? | th the C | Yes | ONo | | | |
| | Lighting | Is the District satisfied wit lighting as designed? | th the C | Yes | ONo | | | |
| | MEP/FP | Is the District satisfied wit | th the C | OYes | ONo | | | |
| | | mechanical, electrical, plumbing and fire prote- systems as designed? | ction | | | | | |
| | Air Quality | Is the District satisfied wit air quality throughout the building? | th the C | OYes | ONo | | | |
| | Thermal Comfort | Is the District satisfied wit | | OYes | ONo | | | |
| | | thermal comfort through the building? | nout | | | | | |
| | BUILDING MAINTENA | NCE - SYSTEMS | | | | , | Notes/O | bservations |
| | Systems | Does the District have groutine maintenance pr | | OYes | ONo | | | |
| | | Describe the District's ge routine maintenance pr | eneral/ actices. | | | | | |
| | | Does the District provide to staff for all systems? | e training C | Yes | ONo | | | |
| | | | | | | | | |
| | | Is retraining available to | | OYes | | | | |
| | | Is equipment still under warranty? | c | OYes | ONO | | | |
| | | Describe how staff respo | onds to | | | | | |
| | | repairs or malfunction of equipment. | | | | | | |



Timing of MSBA's Post-Occupancy Pilot:

- ✓ End of FY17 (April-June):
 - ✓ Executive, Senior Staff, and FAS Review/Feedback
 - ✓ MSBA Board recommendation and consultant support consideration
- ✓ First Quarter of FY18 (July-Sept):
 - ✓ Work with IT to develop software/database and application collection tool
 - ✓ Identify 5-10 schools for potential Pilot
- Second Quarter of FY18 (Oct-Dec):
 - Perform Pilot Phase for approx. (2) schools
 - Compile info and make adjustments
- Second Half of FY18 (Jan-Jun):
 - Continue to Perform Post-Occupancy visits for up to 10 schools



Discussion

- End-user Feedback for Recently Completed Schools
- Challenges Contractors Face during Building Completion and Turnover
- Addressing Start-up Issues, First-year Returns, and Beyond
- Other Suggestions



Meeting Conclusion

- Upcoming Meeting
 - Commissioning
- Questions?
 - Patrick.deangelo@massschoolbuildings.org