Massachusetts School Building Authority

Steven Grossman
Chairman, State Treasurer

John K. McCarthy *Executive Director*

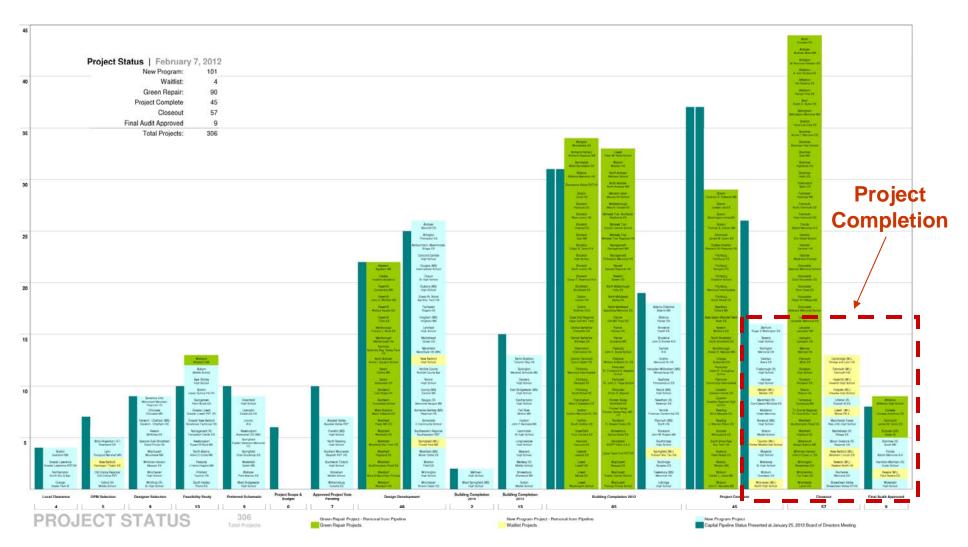


MSBA Green Schools and Project Closeout

March 1, 2012



MSBA Capital Pipeline





Green Guidelines and Policies

Old Policy:

New Policy (March 2010):

Based on 2006 MA-CHPS**

Based on 2009 MA-CHPS & LEED-S

Minimum sustainable requirements: 963 CMR 2.00 section 2.04 General Site and School Construction Standard

MA-CHPS "Verified" (40 pts new / 35 pts renovation)

or

LEED-S "Certified" (40 pts)*

Additional Reimbursement:

30 - 33 points = 1.5%

34 points or greater = 2%

1.5% reimbursement no longer available

MA-CHPS "Leader" (50 pts new / 45 pts reno = 2.0%)

or

LEED-S "Silver" (50 pts) * = 2.0%

^{**} applicable only for projects registered with CHPS prior to July 1, 2010

^{*} Project using the LEED-S criteria must also achieve a minimum of five points in EA Credit 1 "Optimize Energy Performance" (with minimum energy cost savings of 20% for new and 16% for existing renovations



Module 3 – Feasibility Study

11/21/11 Describe the reason for any variation between the Initial Space Summary and written comments provided by the MSBA as part of its review of the Preliminary Design Provide conceptual floor plans of the preferred solution, in color that are clearly labeled Submit a preliminary MA-CHPS or LEED-5 scorecard and a statement from the Designer "This is an acknowledgement that the __ School District has identified a goal of % additional reimbursement from the MSBA High Efficiency Green School Program. As their Designer, I have submitted a completed showing ____ attempted points, which will meet that goal. The scope of work for this project will include the construction elements and performance tasks to achieve that goal, and all subsequent documents, including but not limited to, specifications, drawings and cost estimates will match the scope of work indicated in the submitted scorecard". Provide clearly labeled site plans of the preferred solution including, but not limited to: Structures and boundaries · Parking and paving Code setbacks and limitations · Zoning easements and environmental buffers Emergency vehicle access Athletic fields and outdoor educational spaces (existing and proposed) Site orientation Provide an overview of the Total Project Budget and local funding including the Estimated total construction cost Estimated total project cost Estimated funding capacity List of other municipal projects currently underway District's not-to-exceed Total Project Budget . Brief description of the local process for authorization and funding of the

proposed project

Massachusetts School Building Authority

· Estimated impact to local property tax, if applicable

Complete and submit a budget statement for the preferred schematic. The overall goal of the budget statement for preferred solution is to document the total change in operational costs that the District exocets as a result of the proposed project. To assist

Module 3 - Feasibility Study

Submit a preliminary MA-CHPS or LEED-S scorecard and a statement from the Designer including:

"This is an acknowledgement that the	School
District has identified a goal of% additional	
reimbursement from the MSBA High Efficiency G	ireen
School Program. As their Designer, I have submi	tted a
completed scorecard showing	_
attempted points, which will meet that goal.	

The scope of work for this project will include the construction elements and performance tasks to achieve that goal, and all subsequent documents, including but not limited to, specifications, drawings and cost estimates will match the scope of work indicated in the submitted scorecard".



Module 4 – Schematic Design

MA-CHPS or LEED-S documents (for Districts attempting additional reimbursement from the Green Schools Program):

- Completed MA-CHPS / LEED-S scorecard from the Designer showing a description of each prerequisite and attempted credit to be included in the final design;
- o Signed letter from the Designer identifying the level of MA-CHPS verification or LEED-S certification goals and the corresponding MSBA reimbursement goals of the District, including confirmation that the building specifications, drawings, and cost estimates provided include systems described in the MA-CHPS / LEED-S scorecard

4/6/11

- Traffic analysis:
- Environmental and Existing Building Assessment Describe the additional site
 and building assessments that quantified the presence of unsuitable materials
 and scope of remediation efforts. Identify the estimated costs of the results of
 the testing in the cost estimate;
- Geotechnical and geo-environmental analysis Describe the additional geotechnical analysis a may be required to establish sol conditions, remediation requirements and appropriate foundation requirements. Identify the estimated costs of the results of the testing in the cost estimate; Code analysis – Identify and determine the impact of all applicable federal, state, regional and local codes, regulations and ordinances, including a listing of permitting and other regulatory filing requirements;
- Utility analysis and soils analysis for on-site septic/sewage treatment facilities Determine the availability and capacity of all required building utilities. Provide soils analysis and preliminary design for on-site septic/sewage treatment facilities, if required:
- Massing study an analysis of the building's integration into its surroundings and neighborhood with drawings, models, or photographs.
- Narrative building systems descriptions Describe basic information relative to
- Sustainable design elements;
- Building structure;
- Plumbing & HVAC (Provide a preliminary life cycle cost analysis pursuant to the criteria of M.G.L. c. 149, § 44(m);
- Fire Protection (verify adequate water capacity for new system and confirm if a fire pump will be required);
- Electrical (including power, lighting, communications, fire alarm, video/CATV, security/surveillance);
- MA-CHPS or LEED-5 documents (for Districts attempting additional reimbursement from the Green Schools Program);
 - Completed MA-CHPS / LEED-S scorecard from the Designer showing a description of each prerequisite and attempted credit to be included in the final design;
 - Signed letter from the Designer identifying the level of MA-CHPS verification or LEED-5 certification goals and the corresponding MSBA reimbursement goals of the District, including confirmation that the building specifications, drawings, and cost estimates provided include systems described in the MA-CHPS / LEED-5 scoreard:
 - (ADA) and the Massachusetts Architectural Access Board requirements (MAAB)
- District's anticipated reimbursement rate with incentive points in accordance with Appendix 4E.
- Total Project Budget (see appendix 4F) to as much detail as the drawings and specifications permit, as required by the contract and a summary of the cost reconciliation between the cost estimate of the Designer's and the OPM's estimates, as applicable. Identify separate costs for:
 - Existing facility demolition;
 - In-building hazardous material abatement;
 - Abatement of asbestos containing floor material;

Massachusetts School Building Authority

7 -

Module 4 – Schematic Design



Module 8 – Completing the Project

	MASSACHU	USETTS SCHOOL BUILDING AUTHORITY SCHOOL DISTRICT SCHOOL
84	CERTIFICATE	PROJECT # OF SUSTAINABLE SCHOOL ACHIEVEMENT
School	s policy as stated in the March 3	school project has completed all requirements stated in MSBA Sustainal \$1, 2010 MSBA Board meeting memo, the Project Scope and Budget BA Green School Program as follows:
1.	Additional reimbursement goal MSBA Green School Program	s stated in the Project Scope and Budget Agreement associated with the (check one):
	a. 0.0% b. 1.5% (applicable only fo c. 2.0%	or projects registered with CHPS prior to July 1, 2010)
2.	Project type (check one):	1112
	 a. major addition and / or n b. new construction. 	enovation
3.	Check one of the following as a CHPS prior to July 1, 2010)	applicable: (note that 2006 MA-CHPS is only applicable for projects registered with
	b. Using 2006 MA-CHPS, c. Using 2006 MA-CHPS, d. Using 2009 MA-CHPS, new construction, 35 points; e. Using 2009 LEED-S, fo (including a minimum of 5 p Using 2009 LEED-S, fo (including a minimum of 5 p	or no additional reimbursement, the project achieved a level of Certified / 40 points oints in EA Credit #1 (of 2% addition #1). for 2% addition #1 (of 2% addition #2) points for for renovation. r 2% additional reimbursement, the project achieved a level of Silver / 50 points oints in EA Credit #1).
4.	Final level of achieved p	oints.
5.		ertification are the final MA-CHPS or LEED-S scorecard and the or USGBC confirming that achievement.
Design	er signature:	OPM signature:
Firm:		Firm:
Туре п	ame:	Type name:
Title:		Title:
Date:	<u></u>	Date:



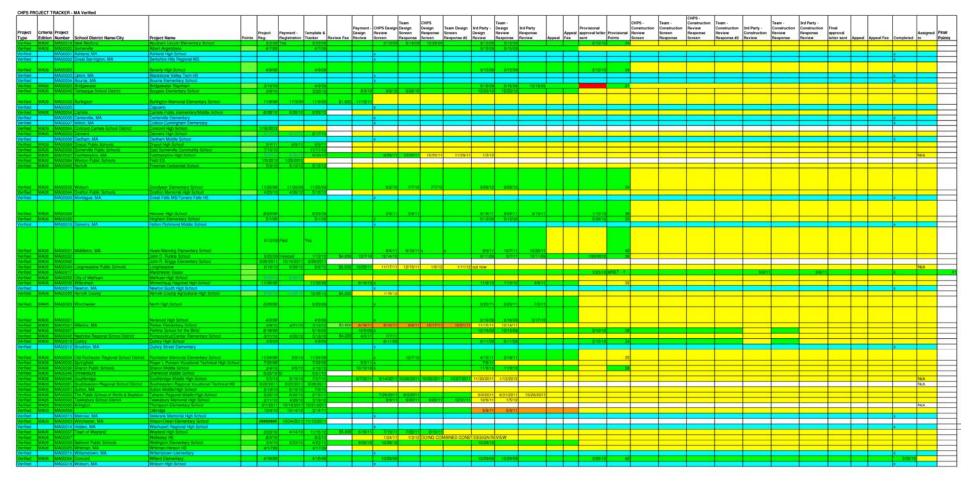
Module 8 – Completing the Project

Project Closeout

- By MSBA auditing department
- 5% of submitted reimbursements withheld for final audit
- Review of all invoice for ineligible items
- Review of provisional reimbursement (CMR 1%, green 2%)



Current Status – CHPS Tracking



Project Count	
Total Projects	66
Completed	18

Legend	
In Progress	
Complete	
Status Unknown	
Dead Project	



							BASIS OF ESTIMATED	ADDED		PROV	ISIONAL RE	EVIEW	FINAL F	REVIEW
	New / Add /		MA- CHPS	MA- CHPS	LEED-S		TOTAL FACILITIES	CONDITIONAL GREEN	PROJECT REG.	approval	points	points	approval	points
PROJECT	Reno	PHASE	2006	2009	2009	RATE	GRANT	REIMBURSEMENT	DATE	letter sent	achieved	pending	letter sent	achieved
Adams-Cheshire Hoosac Valley M/HS	Add / Reno	CON			60	2.0%	\$40,561,257	\$811,225	1/21/11					
Andover Bancroft ES	New	DD			54	2.0%	\$38,122,167	\$762,443	4/4/11					
Arlington Thompson ES	New	DD		54		2.0%	\$19,071,405	\$381,428	9/1/11	N				
Ashburnham-Westminster Briggs ES	New	DD		52	9	2.0%	\$27,973,738	\$559,475	9/26/11	N				
Belmont Wellington ES	New	CO/A	47			2.0%*	\$31,000,050	\$0 *	3/4/10	N				
Berlin-Boylston Tahanto RHS	New	CON	43			2.0%	\$40,697,419	\$813,948	6/22/10	N				1
Beverly Beverly HS	New	CO/A	48			2.0%	\$80,155,000	\$1,603,100	4/9/09	Y	34	0	N	
Billerica Parker ES	New	CON	34			2.0%	\$31,565,064	\$631,301	3/9/10	N				
Brookline Heath K-8	Add / Reno	CON	23			0%^	\$3,380,588	\$0 ^						
Brookline Runkle K-8	Add / Reno	CON	37			2.0%	\$28,515,877	\$570,318	9/23/09	Y	38	2		
Burlington Memorial ES	New	CO/A	35			2.0%	\$26,963,244	\$539,265	11/9/09	N			N	
Carlisle Carlisle K-8	Add / Reno	CON	41			2.0%	\$17,471,592	\$349,432	6/28/10	N				
Concord-Carlisle Concord Carlisle HS	New / Reno	DD		61		2.0%	\$80,891,231	\$1,617,825	1/16/12	N				
Danvers Danvers HS	Add / Reno	CON	37			2.0%	\$74,893,855	\$1,497,877	6/17/10	N				
Dedham Avery ES	New	CO/A			42	2.0%	\$21,806,569	\$436,131	1/28/10					
Douglas Douglas ES	New / Reno	DD			46	2.0%	\$28,373,528	\$567,471	10/7/11					
Dracut Dracut SHS	Add / Reno	DD	- 3	55		2.0%	\$58,398,935	\$1,167,979	5/4/11	N				
Duxbury Duxbury HS	New	DD		57		2.0%	\$113,907,594	\$2,278,152		N				
East Bridgewater E.Bridgewater HS	New	CON			64	2.0%	\$66,703,252	\$1,334,065	11/30/10		8 5			
Easthampton Easthampton HS	New	CON	40			2.0%	\$40,649,045	\$812,981	5/25/10	N				
Essex North Shore AgrTech School	New	DD	42			2.0%	\$125,000,000	\$2,500,000		N	3	9		
Fairhaven Rogers ES	New	DD		54		2.0%	\$23,610,240	\$472,205		N				
Fall River Morton MS	New	CON		61		2.0%	\$47,814,757	\$956,295		N	3 3			
Franklin Franklin HS	New	PS&B	- 3		62	2.0%	\$91,663,992	\$1,833,280	USGBC					
Grafton Grafton Memorial SHS	New	CON		37		2.0%	\$64,305,275	\$1,286,106	4/23/10	N				
Hampden-Wilbraham Minnechaug HS	New	CON	44			2.0%	\$76,796,379	\$1,535,928	11/30/09	Y	32	1		
Hanover Hanover HS	New	CO/A	41			2.0%	\$46,181,036	\$923,621	6/23/09	Y	36	0	N	·
Hingham Hingham MS	New	DD	0.575		61	2.0%	\$59,059,904	\$1,181,198						
Hudson Kennedy MS	New	CON			55	2.0%	\$41,416,977	\$828,340		7				
Leominster Leominster SHS	Add / Reno	CON	26			0%^	\$43,103,450	\$0 ^				7		
Longmeadow Longmeadow HS	New	CON	38			2.0%	\$65,595,405	\$1,311,908	6/16/10	N				
Lynnfield Lynnfield HS	Add / Reno	DD				0%^	\$4,225,106	\$0 ^		N				
Manchester-Essex Reg. HS	New	CO/A	34			0%*	\$48,637,120	\$0 *	?	Y	MRET - ?		N	
Marblehead Glover Primary	New	DD			42	2.0%*	\$25,515,420	\$0 *						
Maynard Maynard HS	New	CON		65		2.0%	\$42,280,580	\$845,612		N				
Methuen Methuen HS	Add / Reno	CON	44			2.0%	\$94,036,463	\$1,880,729	6/22/10	N	4 0			
Middleton How-Manning IS (WL)	New	CO/A	36			2.0%	\$30,114,849	\$602,297	8/12/09	Y	42	0	N	
Nashoba Pompositticut Primary	Add / Reno	CON	39			2.0%	\$35,658,326	\$713,167	3/11/10	N				
Natick Natick HS	New	CON			64	2.0%	\$82,016,562	\$1,640,331	3/4/10					
Norfolk Freeman-Centennial IS	New	CON	40			2.0%	\$32,500,093	\$650,002	5/5/10	N				
Norfolk County Aggie HS	Add / Reno	DD	42			2.0%	\$27,564,046	\$551,281	6/28/10	N				
North Reading N.Reading HS	Add / Reno	PS&B			41	2.0%	\$91,498,884	\$1,829,978	USGBC			0 3		
Norton Norton HS	Add / Reno	DD		48		2.0%	\$33,350,525	\$667,011		N				
Norwood Norwood HS	New	CO/A	42			2.0%	\$73,940,000	\$1,478,800	4/2/09	Y	27	10	N	
Plymouth Plymouth North HS	New	CON			67	2.0%	\$79,420,894	\$1,588,418	10/14/09					
Quincy Central MS	New	DD			65	2.0%	\$41,246,027	\$824,921	4/19/11					
Rochester Rochester Memorial ES	Add / Reno	CO/A	37			2.0%	\$25,268,708	\$505,374	11/24/09	Y	25	10	N	
Rockland Rogers MS	New / Reno	CON			53	2.0%	\$83,032,496	\$1,660,650	12/24/09					
Sharon Sharon MS	Add / Reno	CO/A	34			2.0%	\$43,950,340	\$879,007	3/4/10	Υ	38	0	N	
Shrewsbury Sherwood MS	New	CON	40			2.0%	\$44,981,652	\$899,633	5/25/10	N				
Somerset Somerset HS	New	DD			68	2.0%	\$74,198,010	\$1,483,960	1/23/12					
Somerville Community School K-8	Add / Reno	DD		67	- 50	2.0%	\$19,092,349	\$381,847	7/15/10	N				
Southbridge Southbridge HS	New	CON	31	-		1.5%	\$67,196,298	\$1,007,944	5/5/10	N				
Outhority De Verter IIO	Add / Deep	550	40			0.007	\$00,100,200	\$1,007,344	0/00/14	N			-	



Southeastern Heg VocTech HS	Add / Heno	וטט	40		ı	2.0%	\$32,485,759	\$649,715	9/20/11	IN.			I	
Southern Worcester Bay Path RVTHS	Add / Reno	PS&B		50		2.0%	\$66,029,041	\$1,320,581		N				5
Springfield Forest Park MS (WL)	Add / Reno	DD			47	2.0%	\$43,403,082	\$868,062	10/5/11					
Springfield Putnam Voc Tech HS (WL)		CON	36.2			2.0%	\$114,303,152	\$2,286,063	7/22/09	N				
Stoneham Stoneham MS	Add / Reno	PS&B		46		2.0%	\$36,931,465	\$738,629		N				
Sturbridge Burgess ES	Add / Reno	CON	32.8			1.5%	\$41,844,754	\$627,671	3/9/10	N				
Sutton Sutton MS	Add / Reno		38			2.0%	\$53,878,879	\$1,077,578	6/19/10	N				
Tewksbury Memorial HS	New	CON	34			2.0%	\$73,584,127	\$1,471,683	3/11/10	N			3	
Uxbridge Uxbridge HS	New	CON		51		2.0%	\$38,870,723	\$777,414	10/4/10	N				
Wayland Wayland HS	New / Reno		34			2.0%*	\$62,500,000	\$0 *	2/23/10	N			N	
Wellesley Wellesley SHS		CO/A	37			2.0%*	\$100,293,056	\$0.	8/3/10	N			N	
West Springfield W. Springfield HS	New	CON	1111		51	2.0%	\$86,010,363	\$1,720,207	4/4/11					
Westfield Gibbs ES	New	DD			50	2.0%	\$34,123,833	\$682,477	12/8/11					
Weston Field ES	New	DD		59		2.0%	\$24,928,495	\$498,570	1/5/12	N				
Williamsburg Dunphy IS	Add / Reno	PS&B		49		2.0%	\$11,198,842	\$223,977		N.				
Wilmington Wilmington HS	New	DD			48	2.0%	\$68,840,813	\$1,376,816		7525				
Winchester Vinson-Owen ES	New	DD		44		2.0%*	\$25,998,657	\$0.	10/24/11	N			4 9154 E	
Woburn Goodyear ES	New	CO/A	38			2.0%	\$24,375,769	\$487,515	11/25/09	Y	34	2	N	
Worcester North HS (WL)		CO/A	37			2.0%	\$45,911,881	\$918,238	6/29/09	N			N	

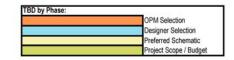
Auburn Auburn MS		DS			-	2	
Ayer Shirley Ayer Shirley HS		DS					
Berkshire Hills Monument Mountain HS		DS					
Chicopee Chicopee Academy		DS					
Georgetown Penn Brook IS		DS					
Greater New Bedford Voc Tech HS		DS					
Greenfield Greenfield HS		PS					
Harwich Chatham MS / HS		DS					
Lexington Estabrook ES		PS					
Lincoln Lincoln K-8		PS					
Lynn Thurgood Marshall MS		OPMS					
New Bedford Hannigan / Sea Lab ES (WL)		OPMS					
Newburyport Bresnahan ES (MS)		PS			, J		
Newburyport Rupert A Nock MS		DS					
North Adams Conte MS		DS					
Old Colony Reg. Voc Tech HS		OPMS	9			§ 7	
Peabody Higgins MS		DS					
Pittsfield Taconic HS		DS					
Revere McKinley ES		DS					
South Hadley Plains ES		DS					
Spencer -E Brookfield Prouty HS		DS					
Springfield Dryden Veterans Memorials E	S	PS					
Springfield Elias Brooklings ES		PS					
Wachusett Mountview MS		DS					
Wakefield Galvin MS		PS	,				
Webster Park Avenue ES	Ш	PS					
West Bridgewater W.Bridgewater Jr/Sr HS	6	PS					
Whitman-Hanson Maquan ES		DS					
Winchester Winchester HS		DS				3	

NOTE: The information and data contained in this spreadsheet is based on budget information provided by cities, towns, and regional school districts, and may include a preliminary review of scope exclusions. This information is therefore intended for informational purposes only. The data may have changed based on actual construction bids or contract amendments, for example, and the MSBA shall have no responsibility or duty to update any of the information contained therein. The MSBA hereby disclaims any and all liability and responsibility that may arise in connection with the information contained in this spreadsheet. All costs identified are subject to review and audit by the MSBA and may not be eligible for reimbursement by the MSBA.

[^] Not eligible / feasible for CHPS requirement

Total Conditional Added Green	1	
Reimbursement as of		
January 2012 Board Meeting		
\$		65,379,451

Average Green Reimbu	ırsement
\$	1,037,769



^{*} attempting points, but not reimbursement (40% floor)

^{**} MA-CHPS equal, review by KEMA

^{***} Reviewed by MTC



			MA-	MA-			BASIS OF ESTIMATED TOTAL	ADDED CONDITIONAL	PROJECT	PROV	ISIONAL RE	VIEW	FINAL F	REVIEW
PROJECT	lew / Add / Reno	PHASE	CHPS 2006	CHPS 2009	LEED-S 2009	RATE	FACILITIES GRANT	GREEN REIMBURSEMENT	REG. DATE	approval letter sent	points achieved	points pending	approval letter sent	points achieved
Adams-Cheshire Hoosac Valley M/HS	Add / Reno	CON			60	2.0%	\$40,561,257	\$811,225	1/21/11					
Andover Bancroft ES	New	DD			54	2.0%	\$38,122,167	\$762,443	4/4/11					
Arlington Thompson ES	New	DD		54	100	2.0%	\$19,071,405	\$381,428	9/1/11	N				
Ashburnham-Westminster Briggs ES	New	DD		52		2.0%	\$27,973,738	\$559,475	9/26/11	N				
Belmont Wellington ES	New	CO/A	47			2.0%"	\$31,000,050	\$0.	3/4/10	N				
Berlin-Boylston Tahanto RHS	New	CON	43			2.0%	\$40,697,419	\$813,948	6/22/10	N	-			
Beverly Beverly HS	New	CO/A	48			2.0%	\$80,155,000	\$1,603,100	4/9/09	Y	34	.0	N	
Billerica Parker ES	New	CON	34		- 2	2.0%	\$31,565,064	\$631,301	3/9/10	N				
Brookline Heath K-8	Add / Reno	CON	23			0%^	\$3,380,588	\$0 ^						
Brookline Runkle K-8	Add / Reno	CON	37			2.0%	\$28,515,877	\$570,318	9/23/09	Y	38	2		
Burlington Memorial ES	New	CO/A	35			2.0%	\$26,963,244	\$539,265	11/9/09	N			N	
Carlisle Carlisle K-8	Add / Reno	CON	41	3 1	1 0	2.0%	\$17,471,592	\$349,432	6/28/10	N				
Concord-Carlisle Concord Carlisle HS	New / Reno	DD		61		2.0%	\$80,891,231	\$1,617,825	1/16/12	N				
Danvers Danvers HS	Add / Reno	CON	37	1000		2.0%	\$74,893,855	\$1,497,877	6/17/10	N				
Dedham Avery ES	New	CO/A			42	2.0%	\$21,806,569	\$436,131	1/28/10					
Douglas Douglas ES	New / Reno	DD			46	2.0%	\$28,373,528	\$567,471	10/7/11					
Dracut Dracut SHS	Add / Reno	DD		55		2.0%	\$58,398,935	\$1,167,979	5/4/11	N				
Duxbury Duxbury HS	New	DD		57		2.0%	\$113,907,594	\$2,278,152	7-7-100	N				
East Bridgewater E.Bridgewater HS	New	CON	0.00	B	64	2.0%	\$66,703,252	\$1,334,065	11/30/10					
Easthampton Easthampton HS	New	CON	40			2.0%	\$40,649,045	\$812,981	5/25/10	N				
Essex North Shore AgrTech School	New	DD	42	27000		2.0%	\$125,000,000	\$2,500,000	4	N				
Fairhaven Rogers ES	New	DD	1000	54		2.0%	\$23,610,240	\$472.205		N				
Fall River Morton MS	New	CON		61		2.0%	\$47,814,757	\$956,295	Virginia de la S	N				
Franklin Franklin HS	New	PS&B			62	2.0%	\$91.663.992	\$1.833.280	USGBC	-				
Grafton Grafton Memorial SHS	New	CON		37		2.0%	\$64,305,275	\$1,286,106	4/23/10	N				
Hampden-Wilbraham Minnechaug HS	New	CON	44			2.0%	\$76,796,379	\$1,535,928	11/30/09	Y	32	1		
Hanover Hanover HS	New	CO/A	41		10000	2.0%	\$46,181,036	\$923,621	6/23/09	Y	36	0	N	
Hingham Hingham MS	New	DD			61	2.0%	\$59,059,904	\$1,181,198						
Hudson Kennedy MS	New	CON	111111		55	2.0%	\$41,416,977	\$828,340	8					
Leominster Leominster SHS	Add / Reno	CON	26			0%^	\$43,103,450	\$0.^						
Longmeadow Longmeadow HS	New	CON	38			2.0%	\$65,595,405	\$1,311,908	6/16/10	N				
Lynnfield Lynnfield HS	Add / Reno	DD				0%^	\$4,225,106	\$0 ^		N				
Manchester-Essex Reg. HS	New	CO/A	34			0%*	\$48,637,120	\$0.	?	Y	MRET - ?		N	
Marblehead Glover Primary	New	DD			42	2.0%*	\$25,515,420	\$0.						
Maynard Maynard HS	New	CON		65		2.0%	\$42,280,580	\$845,612		N				
Methuen Methuen HS	Add / Reno	CON	44			2.0%	\$94,036,463	\$1,880,729	6/22/10	N				
Middleton How-Manning IS (WL)	New	CO/A	36			2.0%	\$30,114,849	\$602,297	8/12/09	Y	42	0	N	
Nashoba Pompositticut Primary	Add / Reno	CON	39			2.0%	\$35,658,326	\$713,167	3/11/10	N				
Natick Natick HS	New	CON	10777		64	2.0%	\$82,016,562	\$1,640,331	3/4/10	- N. I.A	-			
Norfolk Freeman-Centennial IS	New	CON	40			2.0%	\$32,500,093	\$650,002	5/5/10	N				
Norfolk County Aggie HS	Add / Reno	DD	42			2.0%	\$27,564,046	\$551,281	6/28/10	N				
North Reading N.Reading HS	Add / Reno	PS&B			41	2.0%	\$91,498,884	\$1,829,978	USGBC	115.00				
Norton Norton HS	Add / Reno	DD		48		2.0%	\$33,350,525	\$667,011		N				
Norwood Norwood HS	New	CO/A	42			2.0%	\$73,940,000	\$1,478,800	4/2/09	Y	27	10	N	
Plymouth Plymouth North HS	New	CON			67	2.0%	\$79,420,894	\$1,588,418	10/14/09		- 27.77		100	
Quincy Central MS	New	DD	0.00		65	2.0%	\$41,246,027	\$824,921	4/19/11			200000	-	
Rochester Rochester Memorial ES	Add / Reno	CO/A	37		-	2.0%	\$25,268,708	\$505,374	11/24/09	Y	25	10	N	
Rockland Rogers MS	New / Reno	CON			53	2.0%	\$83,032,496	\$1,660,650	12/24/09	2000		10		
Sharon Sharon MS	Add / Reno	CO/A	34			2.0%	\$43,950,340	\$879,007	3/4/10	Y	38	0	N	
Shrewsbury Sherwood MS	New	CON	40			2.0%	\$44,981,652	\$899,633	5/25/10	N				
Somerset Somerset HS	New	DD	19/7/		68	2.0%	\$74,198,010	\$1,483,960	1/23/12	10000				
Somerville Community School K-6	Add / Reno	DD		67		2.0%	\$19,092,349	\$381,847	7/15/10	N				
Southbridge Southbridge HS	New	CON	31			1.5%	\$67,196,298	\$1,007,944	5/5/10	N				
Southeastern Reg VocTech HS	Add / Reno	DD	40			2.0%	\$32,485,759	\$649,715	9/20/11	N				
Southern Worcester Bay Path RVTHS	Add / Reno	PS&B		50		2.0%	\$66,029,041	\$1,320,581		N				
Springfield Forest Park MS (WL)	Add / Reno	DD			47	2.0%	\$43,403,082	\$868,062	10/5/11	- 5				
Springfield Putnam Voc Tech HS (WL)		CON	36.2			2.0%	\$114,303,152	\$2,286,063	7/22/09	N				
Stoneham Stoneham MS	Add / Reno	PS&B		46	. 9	2.0%	\$36,931,465	\$738,629		N				
Sturbridge Burgess ES	Add / Reno	CON	32.8			1.5%	\$41,844,754	\$627,671	3/9/10	N				
Sutton Sutton MS	Add / Reno	CON	38	3 6		2.0%	\$53,878,879	\$1,077,578	6/19/10	N				
Tewksbury Memorial HS	New	CON	34			2.0%	\$73,584,127	\$1,471,683	3/11/10	N				
Uxbridge Uxbridge HS	New	CON		51		2.0%	\$38,870,723	\$777,414	10/4/10	N				
Wayland Wayland HS	New / Reno	CO/A	34			2.0%*	\$62,500,000	\$0.	2/23/10	N			N	
Wellesley Wellesley SHS		GO/A	37			2.0%*	\$100,293,056	\$0 '	8/3/10	N			N	
West Springfield W. Springfield HS	New	CON	-		51	2.0%	\$86,010,363	\$1,720,207	4/4/11					
Westfield Gibbs ES	New	DD			50	2.0%	\$34,123,833	\$682,477	12/8/11					
Weston Field ES	New	DD		59		2.0%	\$24,928,495	\$498,570	1/5/12	N				
Williamsburg Dunphy IS	Add / Reno	PS&B		49	- 2	2.0%	\$11,198,842	\$223,977	17-07-16	N				
Wilmington Wilmington HS	New	DD			48	2.0%	\$68,840,813	\$1,376,816					-	
Winchester Vinson-Owen ES	New	DD		44	10	2.0%*	\$25,998,657	\$0.	10/24/11	N				
Woburn Goodyear ES	New	CO/A	38			2.0%	\$24,375,769	\$487,515	11/25/09	Y	34	2	N	
Wordester North HS (WL)	11011	CO/A	37			2.0%	\$45,911,881	\$918,238	6/29/09	N			N	
and desired I continue from Farmer		5050/PI	wr			1 6 V / I	440,011,001	φσ10,230	0.5000	100				

New / Add / Reno



				١			ESTIMATED	ADDED	DDO IFOT	PROV	PROVISIONAL REVIEW		FINAL REVIEW	
	New / Add /		MA- CHPS	MA- CHPS	LEED-S		TOTAL FACILITIES	CONDITIONAL	PROJECT REG.	approval	points	points	approval	points
PROJECT	Reno	PHASE	2006	2009	2009	RATE	GRANT	REIMBURSEMENT	DATE	letter sent	achieved	pending	letter sent	achieved
Adams-Cheshire Hoosac Valley M/HS	Add / Reno		2000	EUUS	60	2.0%	\$40,561,257	\$811,225	1/21/11			,		
Andover Bancroft ES	New				54	2.0%	\$38,122,167	\$762,443	4/4/11					
Arlington Thompson ES	New			54		2.0%	\$19,071,405	\$381,428	9/1/11	N.				
Ashburnham-Westminster Briggs ES	New			52		2.0%	\$27,973,738	\$559,475	9/26/11	N				
Belmont Wellington ES	New	CO/A	47			2.0%"	\$31,000,050	\$0.	3/4/10	N				
Berlin-Boylston Tahanto RHS	New	CON	43			2.0%	\$40,697,419	\$813,948	6/22/10	N	-	-		
Beverly Beverly HS	New	CO/A	48			2.0%	\$80,155,000	\$1,603,100	4/9/09	Υ	34	.0	N	
Billerica Parker ES	New	CON	34			2.0%	\$31,565,064	\$631,301	3/9/10	N				
Brookline Heath K-8	Add / Reno		23			0%^	\$3,380,588	\$0 ^						
Brookline Runkle K-8	Add / Reno		37	2	- 3	2.0%	\$28,515,877	\$570,318	9/23/09	Y	38	2		
Burlington Memorial ES	New		35			2.0%	\$26,963,244	\$539,265	11/9/09	N			N	
Carlisle Carlisle K-8	Add / Reno		41			2.0%	\$17,471,592	\$349,432	6/28/10	N				
Concord-Carlisle Concord Carlisle HS	New / Reno			61	_	2.0%	\$80,891,231	\$1,617,825	1/16/12	N			_	
Danvers Danvers HS	Add / Reno	CON	37		- 10	2.0%	\$74,893,855	\$1,497,877	6/17/10	N				
Dedham Avery ES	New		_		42	2.0%	\$21,806,569	\$436,131	1/28/10					
Douglas Douglas ES	New / Reno		_	55	46	2.0%	\$28,373,528	\$567,471	10/7/11					
Dracut Dracut SHS	Add / Reno		_	55	-	2.0%	\$58,398,935	\$1,167,979	5/4/11	N N	_		_	
Duxbury Duxbury HS	New			5/	64	2.0%	\$113,907,594	\$2,278,152	44/20/40	- N				
East Bridgewater E.Bridgewater HS Easthampton Easthampton HS	New New		40		04	2.0%	\$66,703,252 \$40,649,045	\$1,334,065 \$812,981	11/30/10 5/25/10	N				
Essex North Shore AgrTech School	New		42		_	2.0%	\$125,000,000	\$2,500,000	5/25/10	N			_	
Fairhaven Rogers ES	New		46	54		2.0%	\$23,610,240	\$472,205		N				
Fall River Morton MS	New	CON		61	_	2.0%	\$47,814,757	\$956,295		N				_
Franklin Franklin HS	New			01	62	2.0%	\$91,663,992	\$1,833,280	USGBC	-				
Grafton Grafton Memorial SHS	New			37	UL.	2.0%	\$64,305,275	\$1,286,106	4/23/10	N		-		
Hampden-Wilbraham Minnechaug HS	New		44		_	2.0%	\$76,796,379	\$1,535,928	11/30/09	Y	32	1		
Hanover Hanover HS	New		41			2.0%	\$46,181,036	\$923,621	6/23/09	Y	36	0	N	
Hingham Hingham MS	New				61	2.0%	\$59,059,904	\$1,181,198						
Hudson Kennedy MS	New	CON			55	2.0%	\$41,416,977	\$828,340	2 3	3	0.00			
Leominster Leominster SHS	Add / Reno	CON	26			0%^	\$43,103,450	\$0.^						
Longmeadow Longmeadow HS	New	CON	38			2.0%	\$65,595,405	\$1,311,908	6/16/10	N				
Lynnfield Lynnfield HS	Add / Reno	DD				0%^	\$4,225,106	\$0 ^		N				
Manchester-Essex Reg. HS	New	CO/A	34			0%*	\$48,637,120	\$0.	?	Y	MRET - ?		N	
Marblehead Glover Primary	New				42	2.0%"	\$25,515,420	\$0 *						
Maynard Maynard HS	New			65		2.0%	\$42,280,580	\$845,612		N				
Methuen Methuen HS	Add / Reno		44		_	2.0%	\$94,036,463	\$1,880,729	6/22/10	N				
Middleton How-Manning IS (WL)	New		36			2.0%	\$30,114,849	\$602,297	8/12/09	Y	42	0	N	
Nashoba Pompositticut Primary	Add / Reno	CON	39			2.0%	\$35,658,326	\$713,167	3/11/10	N			_	
Natick Natick HS	New		100		64	2.0%	\$82,016,562	\$1,640,331	3/4/10					
Norfolk Freeman-Centennial IS	Add / Reno		40		-	2.0%	\$32,500,093	\$650,002	5/5/10	N			_	
Norfolk County Aggie HS	Add / Reno		42		41	2.0%	\$27,564,046 \$91,498,884	\$551,281 \$1,829,978	6/28/10 USGBC	N		_	_	
North Reading N.Reading HS Norton Norton HS	Add / Reno		_	48	41	2.0%	\$33,350,525	\$667,011	USGBC	Al				
Norwood Norwood HS	New New		42	40		2.0%	\$33,350,525	\$1,478,800	4/2/09	N	27	10	N .	
Plymouth Plymouth North HS	New		42		67	2.0%	\$79,420,894	\$1,478,800	10/14/09	-	2/	10	N	
Quincy Central MS	New		_	_	65	2.0%	\$41,246,027	\$824,921	4/19/11	-		_		
Rochester Rochester Memorial ES	Add / Reno		37		- 00	2.0%	\$25,268,708	\$505,374	11/24/09	Y	25	10	N	
Rockland Rogers MS	New / Beno				53	2.0%	\$83,032,496	\$1,660,650	12/24/09		2.0	10		
Sharon Sharon MS	Add / Reno		34			2.0%	\$43,950,340	\$879,007	3/4/10	Y	38	0	N	
Shrewsbury Sherwood MS	New		40			2.0%	\$44,981,652	\$899,633	5/25/10	N				
Somerset Somerset HS	New		-		68	2.0%	\$74,198,010	\$1,483,960	1/23/12	-				
Somerville Community School K-8	Add / Reno	DD		67		2.0%	\$19,092,349	\$381,847	7/15/10	N	- 3			
Southbridge Southbridge HS	New	CON	31			1.5%	\$67,196,298	\$1,007,944	5/5/10	N				
Southeastern Reg VocTech HS	Add / Reno	DD	40			2.0%	\$32,485,759	\$649,715	9/20/11	N				
Southern Worcester Bay Path RVTHS	Add / Reno	PS&B		50		2.0%	\$66,029,041	\$1,320,581		N				
Springfield Forest Park MS (WL)	Add / Reno				47	2.0%	\$43,403,082	\$868,062	10/5/11	- 5				
Springfield Putnam Voc Tech HS (WL)		CON	36.2			2.0%	\$114,303,152	\$2,286,063	7/22/09	N				
Stoneham Stoneham MS	Add / Reno			46	- 8	2.0%	\$36,931,465	\$738,629		N				
Sturbridge Burgess ES	Add / Reno					1.5%	\$41,844,754	\$627,671	3/9/10	N				
Sutton Sutton MS	Add / Reno		38			2.0%	\$53,878,879	\$1,077,578	6/19/10	N	- 1			
Tewksbury Memorial HS	New		34		_	2.0%	\$73,584,127	\$1,471,683	3/11/10	N				
Uxbridge Uxbridge HS	New			51		2.0%	\$38,870,723	\$777,414	10/4/10	N				
Wayland Wayland HS	New / Reno		34		-	2.0%*	\$62,500,000	\$0.	2/23/10	N			N	
Wellesley Wellesley SHS		CO/A	37		-	2.0%*	\$100,293,056	\$0 '	8/3/10	N			N	
West Springfield W. Springfield HS	New		_	_	51	2.0%	\$86,010,363	\$1,720,207	4/4/11					
Westfield Glbbs ES Weston Field ES	New	DD	_	59	50	2.0%	\$34,123,833 \$24,928,495	\$682,477 \$498,570	12/8/11	N				
				49		2.0%			1/5/12	N N			_	_
Williamsburg Dunphy IS Wilmington Wilmington HS	Add / Reno New			49	48	2.0%	\$11,198,842 \$68,840,813	\$223,977 \$1,376,816		IV				
Winchester Vinson-Owen ES	New			44	40	2.0%	\$25,998,657	\$1,376,616	10/24/11	N				
Woburn Goodyear ES	New		38			2.0%	\$25,996,657	\$487,515	11/25/09	Y	34	2	N	
Worcester North HS (WL)	INEW	CO/A	37		_	2.0%	\$24,375,769	\$918,238	6/29/09	N	34	2	N N	



Points Submitted on Green Scorecard from SD / PSB submittal

			MA-	MA-			BASIS OF ESTIMATED TOTAL	ADDED CONDITIONAL	PROJECT	PROV	ISIONAL RE	VIEW	FINAL F	REVIEW
PROJECT	New / Add / Reno	PHASE	CHPS 2006	CHPS 2009	LEED-S 2009	RATE	FACILITIES GRANT	GREEN REIMBURSEMENT	REG. DATE	approval letter sent	points achieved	points pending	approval letter sent	points achieved
Adams-Cheshire Hoosac Valley M/HS	Add / Reno	CO			60	2.0%	\$40,561,257	\$811,225	1/21/11					
Andover Bancroft ES	New	D			54	2.0%	\$38,122,167	\$762,443	4/4/11					
Arlington Thompson ES	New	D		54		2.0%	\$19,071,405	\$381,428	9/1/11	N				
Ashburnham-Westminster Briggs ES	New	D		52		2.0%	\$27,973,738	\$559,475	9/26/11	N				
Belmont Wellington ES	New	CO/	47			2.0%"	\$31,000,050	\$0.	3/4/10	N				
Berlin-Boylston Tahanto RHS	New	CO	43			2.0%	\$40,697,419	\$813,948	6/22/10	N	- 1	-		
Beverly Beverly HS	New	CO/	48			2.0%	\$80,155,000	\$1,603,100	4/9/09	Y	34	0	N	
Billerica Parker ES	New	CO	34			2.0%	\$31,565,064	\$631,301	3/9/10	N				
Brookline Heath K-8	Add / Reno	CO	23			0%^	\$3,380,588	\$0 ^						
Brookline Runkle K-8	Add / Reno	CO	37			2.0%	\$28,515,877	\$570,318	9/23/09	Y	38	2		
Burlington Memorial ES	New	CO/	35			2.0%	\$26,963,244	\$539,265	11/9/09	N			N	
Carlisle Carlisle K-8	Add / Reno	CO	41	3 3		2.0%	\$17,471,592	\$349,432	6/28/10	N	1			
Concord-Carlisle Concord Carlisle HS	New / Reno	D		61		2.0%	\$80,891,231	\$1,617,825	1/16/12	N				
Danvers Danvers HS	Add / Reno	CO	37			2.0%	\$74,893,855	\$1,497,877	6/17/10	N				
Dedham Avery ES	New	CO/	-		42	2.0%	\$21,806,569	\$436,131	1/28/10					
Douglas Douglas ES	New / Reno	D			46	2.0%	\$28,373,528	\$567,471	10/7/11					
Dracut Dracut SHS	Add / Reno	D		55		2.0%	\$58,398,935	\$1,167,979	5/4/11	N				
Duxbury Duxbury HS	New	D		57		2.0%	\$113,907,594	\$2,278,152	1 2-12	N				
East Bridgewater E.Bridgewater HS	New	CO		8	64	2.0%	\$66,703,252	\$1,334,065	11/30/10					
Easthampton Easthampton HS	New	CO	40			2.0%	\$40,649,045	\$812,981	5/25/10	N				
Essex North Shore AgrTech School	New	D	42	40000		2.0%	\$125,000,000	\$2,500,000		N				
Fairhaven Rogers ES	New	D		54		2.0%	\$23,610,240	\$472,205		N				
Fall River Morton MS	New	CO		61		2.0%	\$47,814,757	\$956,295	Vancous and S	N				
Franklin Franklin HS	New	PS&			62	2.0%	\$91.663.992	\$1,833,280	USGBC					
Grafton Grafton Memorial SHS	New	CO	74.55	37		2.0%	\$64,305,275	\$1,286,106	4/23/10	N		510		
Hampden-Wilbraham Minnechaug HS	New	CO	44			2.0%	\$76,796,379	\$1,535,928	11/30/09	Y	32	1		
Hanover Hanover HS	New	CO/	41	0 0	1,000 S	2.0%	\$46,181,036	\$923,621	6/23/09	Y	36	0	N	
Hingham Hingham MS	New	D			61	2.0%	\$59,059,904	\$1,181,198						
Hudson Kennedy MS	New	CO	1		55	2.0%	\$41,416,977	\$828,340	3					
Leominster Leominster SHS	Add / Reno	CO	26			0%^	\$43,103,450	\$0.^						
Longmeadow Longmeadow HS	New	CO	38		1	2.0%	\$65,595,405	\$1,311,908	6/16/10	N				
Lynnfield Lynnfield HS	Add / Reno	D				0%^	\$4,225,106	\$0 ^		N				
Manchester-Essex Reg. HS	New	CO/	34		1 3	0%*	\$48,637,120	\$0.	?	Y	MRET - ?		N	
Marblehead Glover Primary	New	D			42	2.0%*	\$25,515,420	\$0 *						
Maynard Maynard HS	New	CO		65		2.0%	\$42,280,580	\$845,612		N				
Methuen Methuen HS	Add / Reno	CO	44			2.0%	\$94,036,463	\$1,880,729	6/22/10	N		- 10 - 1		
Middleton How-Manning IS (WL)	New	CO/	36	1	10	2.0%	\$30,114,849	\$602,297	8/12/09	Y	42	0	N	
Nashoba Pompositticut Primary	Add / Reno	CO	39			2.0%	\$35,658,326	\$713,167	3/11/10	N				
Natick Natick HS	New	CO		8	64	2.0%	\$82,016,562	\$1,640,331	3/4/10	10000		1		
Norfolk Freeman-Centennial IS	New	CO	40			2.0%	\$32,500,093	\$650,002	5/5/10	N				
Norfolk County Aggie HS	Add / Reno	D	42			2.0%	\$27,564,046	\$551,281	6/28/10	N				
North Reading N.Reading HS	Add / Reno	PS8			41	2.0%	\$91,498,884	\$1,829,978	USGBC	110000				
Norton Norton HS	Add / Reno	D		48		2.0%	\$33,350,525	\$667,011		N				
Norwood Norwood HS	New	CO/	42			2.0%	\$73,940,000	\$1,478,800	4/2/09	Y	27	10	N .	
Plymouth Plymouth North HS	New	CO			67	2.0%	\$79,420,894	\$1,588,418	10/14/09	1 1				
Quincy Central MS	New	D	- 223		65	2.0%	\$41,246,027	\$824,921	4/19/11	2010	200.00	2000		
Rochester Rochester Memorial ES	Add / Reno	CO	37		-	2.0%	\$25,268,708	\$505,374	11/24/09	Y	25	10	N	
Rockland Rogers MS	New / Reno	CO		-	53	2.0%	\$83,032,496	\$1,660,650	12/24/09	2000			-	
Sharon Sharon MS	Add / Reno	CO/	34			2.0%	\$43,950,340	\$879,007	3/4/10	Y	38	0	N	
Shrewsbury Sherwood MS	New	CO	40		- 00	2.0%	\$44,981,652	\$899,633	5/25/10	N				
Somerset Somerset HS	New	0		67	68	2.0%	\$74,198,010	\$1,483,960	1/23/12	N				
Somerville Community School K-8	Add / Reno	CO	31	67	_	2.0%	\$19,092,349	\$381,847	7/15/10 5/5/10	N	-		_	
Southbridge Southbridge HS	New Add / Reno	D	40	_		1.5%	\$67,196,298 \$32,485,759	\$1,007,944 \$649,715	9/20/11	N			_	
Southeastern Reg VocTech HS			40	50					9/20/11				_	
Southern Worcester Bay Path RVTHS	Add / Reno	PS&		50	- 170	2.0%	\$66,029,041	\$1,320,581	4 8 18 14 4	N			_	
Springfield Forest Park MS (WL)	Add / Reno	CO	20.0	_	47	2.0%	\$43,403,082	\$868,062	10/5/11 7/22/09	N.				
Springfield Putnam Voc Tech HS (WL)	A COLUMN		36.2	46		2.0%	\$114,303,152	\$2,286,063	7/22/09	N			_	
Stoneham Stoneham MS	Add / Reno Add / Reno	PS&	32.8	40	- 3	2.0%	\$36,931,465 \$41,844,754	\$738,629 \$627,671	3/9/10	N N	-		_	_
Sturbridge Burgess ES Sutton Sutton MS	Add / Reno	CO	32.8	-		2.0%	\$41,844,754 \$53,878,879	\$1,077,578	6/19/10	N				
Tewksbury Memorial HS		CO	34	_		2.0%	\$73,584,127	\$1,471,683	3/11/10	N			_	
	New	CO	34	51	-	2.0%		\$1,471,683	10/4/10	N			_	
Uxbridge Uxbridge HS	New / Done	CO	24	51			\$38,870,723			N			NI.	
Wayland Wayland HS	New / Reno		34	_		2.0%*	\$62,500,000	\$0.	2/23/10				N	
Wellesley Wellesley SHS	100	CO/	37		64	2.0%*	\$100,293,056	\$0 *	8/3/10	N			N	
West Springfield W. Springfield HS	New	CO		_	51	2.0%	\$86,010,363	\$1,720,207	4/4/11					
Westfield Gibbs ES		D		- 60	50	2.0%	\$34,123,833	\$682,477	12/8/11	N/				
Weston Field ES	New Add / Rope			59		2.0%	\$24,928,495	\$498,570	1/5/12	N			_	
Williamsburg Dunphy IS	Add / Reno	PS8		49	40	2.0%	\$11,198,842	\$223,977		N				
Wilmington Wilmington HS	New	0			48	2.0%	\$68,840,813	\$1,376,816	10/04/47					
Winchester Vinson-Owen ES	New		200	44	\vdash	2.0%*	\$25,998,657	\$0.	10/24/11	N V	0.4	-		
Woburn Goodyear ES Worcester North HS (WL)	New	CO/	38	_		2.0%	\$24,375,769 \$45,911,881	\$487,515 \$918,238	11/25/09 6/29/09	N	34	2	N N	
Worcester North H5 (WL)		UU/	3/			2.0%	\$45,911,881	\$918,238	6/29/09	N			N	



			MA-	MA-			ESTIMATED TOTAL	ADDED CONDITIONAL	PROJECT			VIEW	FINAL	REVIEW
PROJECT	New / Add / Reno	PHASE	CHPS 2006	CHPS 2009	LEED-S 2009	RATE	FACILITIES GRANT	GREEN REIMBURSEMENT	REG. DATE	approval letter sent	points achieved	points	approval letter sent	points achieved
Adams-Cheshire Hoosac Valley M/HS	Add / Reno	CON	2006	2009	60	2.0%	\$40,561,257	\$811,225	1/21/11	retter sent	acmeveu	pending	retter sent	acineved
Andover Bancroft ES	New	DD			54	2.0%	\$38,122,167	\$762,443	4/4/11					
Arlington Thompson ES	New	DD		54		2.0%	\$19,071,405	\$381,428	9/1/11	N				
Ashburnham-Westminster Briggs ES	New	DD		52		2.0%	\$27,973,738	\$559,475	9/26/11	N				
Belmont Wellington ES	New	CO/A	47			2.0%"	\$31,000,050	\$0.	3/4/10	N				
Berlin-Boylston Tahanto RHS	New	CON	43			2.0%	\$40,697,419	\$813,948	6/22/10	N				
Beverly Beverly HS	New	CO/A	48			2.0%	\$80,155,000	\$1,603,100	4/9/09	Y	34	0	N	
Billerica Parker ES	New	CON	34			2.0%	\$31,565,064	\$631,301	3/9/10	N				
Brookline Heath K-8	Add / Reno	CON	23			0%^	\$3,380,588	\$0 ^						
Brookline Runkle K-8	Add / Reno	CON	37			2.0%	\$28,515,877	\$570,318	9/23/09	Y	38	2		
Burlington Memorial ES	New	CO/A	35			2.0%	\$26,963,244	\$539,265	11/9/09	N			N	
Carlisle Carlisle K-8	Add / Reno	CON	41			2.0%	\$17,471,592	\$349,432	6/28/10	N				
Concord-Carlisle Concord Carlisle HS	New / Reno	DD		61		2.0%	\$80,891,231	\$1,617,825	1/16/12	N				
Danvers Danvers HS	Add / Reno	CON	37			2.0%	\$74,893,855	\$1,497,877	6/17/10	N				
Dedham Avery ES	New	CO/A		_	42	2.0%	\$21,806,569	\$436,131	1/28/10					
Douglas Douglas ES	New / Reno	DD			46	2.0%	\$28,373,528	\$567,471	10/7/11					
Dracut Dracut SHS	Add / Reno	DD		55		2.0%	\$58,398,935	\$1,167,979	5/4/11	N	_		_	
Duxbury Duxbury HS	New	CON		57	0.4	2.0%	\$113,907,594	\$2,278,152	11/20/10	N				
East Bridgewater E.Bridgewater HS	New	CON	40	-	64	2.0%	\$66,703,252	\$1,334,065	11/30/10 5/25/10	N				
Easthampton Easthampton HS	New New	DD	42	_	_	2.0%	\$40,649,045	\$812,981 \$2,500,000	5/25/10	N			_	_
Essex North Shore AgrTech School Fairhaven Rogers ES	New	DD	46	54		2.0%	\$125,000,000 \$23,610,240	\$2,500,000		N N				
Fall River Morton MS	New			61		2.0%	\$47,814,757	\$956,295		N				
Franklin Franklin HS	New	PS&B		01	62	2.0%	\$91,663,992	\$1,833,280	USGBC	IV.				
Grafton Grafton Memorial SHS	New	CON		37	UZ	2.0%	\$64,305,275	\$1,286,106	4/23/10	N				
Hampden-Wilbraham Minnechaug HS	New	CON	44		_	2.0%	\$76,796,379	\$1,535,928	11/30/09	Y	32	1	_	
Hanover Hanover HS	New	CO/A	41		1000	2.0%	\$46,181,036	\$923,621	6/23/09	Ÿ	36	0	N	
Hingham Hingham MS	New	DD			61	2.0%	\$59,059,904	\$1,181,198	0.00.00		- 111		- 11	
Hudson Kennedy MS	New	CON			55	2.0%	\$41,416,977	\$828,340	3					
Leominster Leominster SHS	Add / Reno	CON	26			0%^	\$43,103,450	\$0.^						
Longmeadow Longmeadow HS	New	CON	38			2.0%	\$65,595,405	\$1,311,908	6/16/10	N				
Lynnfield Lynnfield HS	Add / Reno	DD				0%^	\$4,225,106	\$0 ^		N				
Manchester-Essex Reg. HS	New	CO/A	34			0%*	\$48,637,120	\$0.	?	Y	MRET - ?		N	
Marblehead Glover Primary	New	DD			42	2.0%"	\$25,515,420	\$0 *						
Maynard Maynard HS	New	CON		65		2.0%	\$42,280,580	\$845,612		N				
Methuen Methuen HS	Add / Reno	CON	44			2.0%	\$94,036,463	\$1,880,729	6/22/10	N				
Middleton How-Manning IS (WL)	New	CO/A	36		-	2.0%	\$30,114,849	\$602,297	8/12/09	Y	42	0	N	
Nashoba Pompositticut Primary	Add / Reno	CON	39	-		2.0%	\$35,658,326	\$713,167	3/11/10	N				
Natick Natick HS	New	CON	40	-	64	2.0%	\$82,016,562	\$1,640,331	3/4/10	N				
Norfolk Freeman-Centennial IS Norfolk County Aggie HS	New Add / Reno	DD	40	-	-	2.0%	\$32,500,093 \$27,564,046	\$650,002 \$551,281	5/5/10 6/28/10	N			_	
North Reading N.Reading HS	Add / Reno	PS&B	42		41	2.0%	\$91,498,884	\$1,829,978	USGBC	N			_	
Norton Norton HS	Add / Reno	DD		48	41	2.0%	\$33,350,525	\$667,011	USGBC	N				
Norwood Norwood HS	New	CO/A	42	40	_	2.0%	\$73,940,000	\$1,478,800	4/2/09	V	27	10	N	
Plymouth Plymouth North HS	New	CON	71.		67	2.0%	\$79,420,894	\$1,588,418	10/14/09	-	27	10	- 15	
Quincy Central MS	New	DD	200000		65	2.0%	\$41,246,027	\$824,921	4/19/11	100.00	200.0	2000		
Rochester Rochester Memorial ES	Add / Reno	CO/A	37			2.0%	\$25,268,708	\$505,374	11/24/09	Y	25	10	N	
Rockland Rogers MS	New / Reno	CON	January 1		53	2.0%	\$83,032,496	\$1,660,650	12/24/09	2011 7	7000	- 1	- 11	
Sharon Sharon MS	Add / Reno	CO/A	34			2.0%	\$43,950,340	\$879,007	3/4/10	Y	38	0	N	
Shrewsbury Sherwood MS	New	CON	40			2.0%	\$44,981,652	\$899,633	5/25/10	N				
Somerset Somerset HS	New	DD			68	2.0%	\$74,198,010	\$1,483,960	1/23/12	-				
Somerville Community School K-6	Add / Reno	DD		67		2.0%	\$19,092,349	\$381,847	7/15/10	N	- 3			
Southbridge Southbridge HS	New		31			1.5%	\$67,196,298	\$1,007,944	5/5/10	N				
Southeastern Reg VocTech HS	Add / Reno	DD	40			2.0%	\$32,485,759	\$649,715	9/20/11	N				
Southern Worcester Bay Path RVTHS	Add / Reno	PS&B		50		2.0%	\$66,029,041	\$1,320,581		N				
Springfield Forest Park MS (WL)	Add / Reno	DD			47	2.0%	\$43,403,082	\$868,062	10/5/11					
Springfield Putnam Voc Tech HS (WL)		CON	36.2			2.0%	\$114,303,152	\$2,286,063	7/22/09	N				
Stoneham Stoneham MS	Add / Reno	PS&B		46		2.0%	\$36,931,465	\$738,629		N	-		_	
Sturbridge Burgess ES	Add / Reno	CON	32.8	_		1.5%	\$41,844,754	\$627,671	3/9/10	N				
Sutton Sutton MS	Add / Reno	CON	38	-		2.0%	\$53,878,879	\$1,077,578	6/19/10 3/11/10	N			_	
Tewksbury Memorial HS	New	CON	34	61	-	2.0%	\$73,584,127	\$1,471,683 \$777,414	3/11/10	N N			_	
Uxbridge Uxbridge HS Wayland Wayland HS	New / Reno	CO/A	34	51		2.0%	\$38,870,723		2/23/10	N			Al	
Wallesley Wellesley SHS	New / Heno	GO/A	34	_	_	2.0%*	\$62,500,000 \$100,293,056	\$0 *	8/3/10	N			N N	
West Springfield W. Springfield HS	New	CON	3/	_	51	2.0%	\$86,010,363	\$1,720,207	4/4/11	IN			N	
West Springfield W. Springfield HS Westfield Gibbs ES	New	DD		 	50	2.0%	\$34,123,833	\$1,720,207	12/8/11					
Weston Field ES	New	DD		59	30	2.0%	\$24,928,495	\$498,570	1/5/12	N				
Williamsburg Dunphy IS	Add / Reno	PS&B		49		2.0%	\$11,198,842	\$223,977	1/3/12	N N				
Wilmington Wilmington HS	New	DD		70	48	2.0%	\$68,840,813	\$1,376,816		- 17				
Winchester Vinson-Owen ES	New	DD		44	10	2.0%	\$25,998,657	\$0.	10/24/11	N				
Woburn Goodyear ES	New	CO/A	38			2.0%	\$24,375,769	\$487,515	11/25/09	Y	34	2	N	
Worcester North HS (WL)		CO/A	37			2.0%	\$45,911,881	\$918,238	6/29/09	N			N	

Added conditional
Green
Reimbursement
Rate



PHASE

New

Adams-Cheshire | Hoosac Valley Andover | Bancroft ES

ington | Thompson ES

MA-CHPS

CHPS

LEED-S

Donnont Wonington Co	14014	00/11	47	_	_	619.70	\$0,1000,000	90	014110	- 11				
Berlin-Boylston Tahanto RHS	New	CON	43			2.0%	\$40,697,419	\$813,948	6/22/10	N				
Beverly Beverly HS	New	CO/A				2.0%	\$80,155,000	\$1,603,100	4/9/09	Υ	34	.0	,N	
Billerica Parker ES	New	CON	34			2.0%	\$31,565,064	\$631,301	3/9/10	N				
Brookline Heath K-8	Add / Reno	CON	23			0%^	\$3,380,588	\$0 ^						
Brookline Runkle K-8	Add / Reno	CON	37			2.0%	\$28,515,877	\$570,318	9/23/09	Y	38	2		
Burlington Memorial ES	New	CO/A	35			2.0%	\$26,963,244	\$539,265	11/9/09	N			N	
Carlisle Carlisle K-8	Add / Reno	CON	41			2.0%	\$17,471,592	\$349,432	6/28/10	N				
Concord-Carlisle Concord Carlisle HS	New / Reno	DD		61		2.0%	\$80,891,231	\$1,617,825	1/16/12	N				
Danvers Danvers HS	Add / Reno	CON	37			2.0%	\$74,893,855	\$1,497,877	6/17/10	N				
Dedham Avery ES	New	CO/A			42	2.0%	\$21,806,569	\$436,131	1/28/10	- 11				
Douglas Douglas ES	New / Reno	DD.			46	2.0%	\$28,373,528	\$567,471	10/7/11					
Dracut Dracut SHS	Add / Reno	DD		55		2.0%	\$58,398,935	\$1,167,979	5/4/11	N				
Duxbury Duxbury HS	New	DD		57		2.0%	\$113,907,594	\$2,278,152	7, 20,000	N				
East Bridgewater E.Bridgewater HS	New	CON			64	2.0%	\$66,703,252	\$1,334,065	11/30/10					
Easthampton Easthampton HS	New	CON			1 1 1 1 1 1 1	2.0%	\$40,649,045	\$812,981	5/25/10	N				
Essex North Shore AgrTech School	New	DD				2.0%	\$125,000,000	\$2,500,000		N				
Fairhaven Hogers ES	New	DD	78.	54		2.0%	\$23,610,240	\$472,205		N				
Fall River Morton MS	New	CON		61		2.0%	\$47,814,757	\$956,295	Marian Maria	N				
Franklin I Franklin HS	New	PS&B			62	2.0%	\$91.663.992	\$1,833,280	USGBC	- 1000				
Grafton Grafton Memorial SHS	New	CON		37	-	2.0%	\$64,305,275	\$1,286,106	4/23/10	N				
Hampden-Wilbraham Minnechaug HS	New	CON				2.0%	\$76,796,379	\$1,535,928	11/30/09	Y	32	1		
Hanover Hanover HS	New	CO/A				2.0%	\$46,181,036	\$923,621	6/23/09	Ÿ	36	0	N	
Hingham Hingham MS	New	DD			61	2.0%	\$59,059,904	\$1,181,198			20			
Hudson Kennedy MS	New	CON			55	2.0%	\$41,416,977	\$828,340	76					
Leominster Leominster SHS	Add / Reno	CON	26			0%^	\$43,103,450	\$0.^						
Longmeadow Longmeadow HS	New	CON	38			2.0%	\$65,595,405	\$1,311,908	6/16/10	N				
Lynnfield Lynnfield HS	Add / Reno	DD		_		0%^	\$4,225,106	\$0 ^	0.10.10	N				
Manchester-Essex Reg. HS	New	CO/A				0%*	\$48,637,120	\$0.	?	Y	MRET - ?		N	
Marblehead Glover Primary	New	DD		_	42	2.0%*	\$25,515,420	\$0.			141112			
Maynard Maynard HS	New	CON		65		2.0%	\$42,280,580	\$845,612		N				
Methuen Methuen HS	Add / Reno	CON	44		_	2.0%	\$94,036,463	\$1,880,729	6/22/10	N				
Middleton How-Manning IS (WL)	New	CO/A				2.0%	\$30,114,849	\$602,297	8/12/09	Y	42	0	N	
Nashoba Pompositticut Primary	Add / Reno	CON		_	_	2.0%	\$35,658,326	\$713,167	3/11/10	N	76			
Natick Natick HS	New	CON			64	2.0%	\$82,016,562	\$1,640,331	3/4/10	10010		3		
Norfolk Freeman-Centennial IS	New	CON	40		_	2.0%	\$32,500,093	\$650,002	5/5/10	N				
Norfolk County Aggie HS	Add / Reno	DD	42			2.0%	\$27,564,046	\$551,281	6/28/10	N				
North Reading N.Reading HS	Add / Reno	PS&B	- 12		41	2.0%	\$91,498,884	\$1,829,978	USGBC	- 13				
Norton Norton HS	Add / Reno	DD		48		2.0%	\$33,350,525	\$667,011		N				
Norwood Norwood HS	New	CO/A		10		2.0%	\$73,940,000	\$1,478,800	4/2/09	Y	27	10	N	
Plymouth Plymouth North HS	New	CON			67	2.0%	\$79,420,894	\$1,588,418	10/14/09		-		100	
Quincy Central MS	New	DD			65	2.0%	\$41,246,027	\$824,921	4/19/11					=
Rochester Rochester Memorial ES	Add / Reno	CO/A			30	2.0%	\$25,268,708	\$505,374	11/24/09	Y	25	10	N	
Rockland Rogers MS	New / Reno	CON	31		53	2.0%	\$83,032,496	\$1,660,650	12/24/09	-		.0	-	
Sharon Sharon MS	Add / Reno	CO/A	34		- 00	2.0%	\$43,950,340	\$879,007	3/4/10	Y	38	0	N	
Shrewsbury Sherwood MS	New	CON		_		2.0%	\$44,981,652	\$899,633	5/25/10	N			- "	
Somerset Somerset HS	New	DD	70		68	2.0%	\$74,198,010	\$1,483,960	1/23/12	- "				
Somerville Community School K-6	Add / Reno	DD		67	- 00	2.0%	\$19,092,349	\$381,847	7/15/10	N				
Southbridge Southbridge HS	New	CON	31	- 3/		1.5%	\$67,196,298	\$1,007,944	5/5/10	N				
Southeastern Reg VocTech HS	Add / Reno	DD				2.0%	\$32,485,759	\$649,715	9/20/11	N				
Southern Worcester Bay Path RVTHS	Add / Reno	PS&B	-70	50		2.0%	\$66,029,041	\$1,320,581	0.50(1)	N				
Springfield Forest Park MS (WL)	Add / Reno	DD		- 00	47	2.0%	\$43,403,082	\$868,062	10/5/11					
Springfield Putnam Voc Tech HS (WL)	Aug / Nellu	CON	36.2	_	-47	2.0%	\$114,303,152	\$2,286,063	7/22/09	N				
Stoneham Stoneham MS	Add / Reno	PS&B	30.2	46		2.0%	\$36,931,465	\$738,629	1122/09	N				
Sturbridge Burgess ES	Add / Reno	CON	32.8	40		1.5%	\$41,844,754	\$627.671	3/9/10	N				
Sutronage Burgess ES Sutton Sutton MS	Add / Reno	CON			- 2	2.0%	\$53,878,879	\$1,077,578	6/19/10	N				
Tewksbury Memorial HS	New New	CON		_	_	2.0%	\$73,584,127	\$1,471,683	3/11/10	N				_
Uxbridge Uxbridge HS	New	CON		51	_	2.0%	\$38,870,723	\$1,471,683	10/4/10	N				
Wayland Wayland HS	New / Reno	CO/A		31		2.0%	\$62,500,000	\$0.	2/23/10	N			N	
Wellesley Wellesley SHS	rew / neno	GO/A		-	_	2.0%*	\$100,293,056	\$0 °	8/3/10	N			N N	
Prolitorial Trellesity and		UU/A	31	1		2.076	@100,293,056	\$0	0/3/10	IN			14	

ESTIMATED TOTAL

FACILITIES

GRANT

ADDED

CONDITIONAL

GREEN

PROJECT

REG.

DATE

\$811,225 1/21/11 \$762,443 4/4/11

\$559,475 9/26/11

PROVISIONAL REVIEW

approval points points approval points letter sent achieved pending letter sent achieved

Estimated
Basis of Total
Facilities Grant
From TPB / 3011



			MA-	MA-			BASIS OF ESTIMATED TOTAL	ADDED CONDITIONAL	PROJECT	PROV	ISIONAL RE	VIEW	FINAL F	REVIEW
PROJECT	New / Add /	PHASE	CHPS 2006	CHPS 2009	LEED-S 2009	RATE	FACILITIES GRANT	GREEN REIMBURSEMENT	REG. DATE	approval letter sent	points achieved	points pending	approval letter sent	points achieved
Adams-Cheshire Hoosac Valley M/HS	Add / Reno	CON	2000	2005	60	2.0%	\$40,561,257	\$811,225	1/21/11					
Andover Bancroft ES	New	DD			54	2.0%	\$38,122,167	\$762,443	4/4/11					
Arlington Thompson ES	New	DD		54	- 5	2.0%	\$19,071,405	\$381,428	9/1/11	N				
Ashburnham-Westminster Briggs ES	New	DD		52		2.0%	\$27,973,738	\$559,475	9/26/11	N				
Belmont Wellington ES	New	CO/A	47			2.0%*	\$31,000,050	\$0.	3/1/10	N				
Berlin-Boylston Tahanto RHS	New	CON	43			2.0%	\$40,697,419	\$813,948	6/22/10	N	- 1			
Beverly Beverly HS	New	CO/A	48			2.0%	\$80,155,000	\$1,603,100	4/9/09	Y	34	0	N	
Billerica Parker ES	New	CON	34	7		2.0%	\$31,565,064	\$631,301	3/9/10	N				
Brookline Heath K-8	Add / Reno	CON	23			0%^	\$3,380,588	\$0 ^				$\overline{}$		
Brookline Runkle K-8	Add / Reno	CON	37			2.0%	\$28,515,877	\$570,318	9/23/09	Y	38	2		
Burlington Memorial ES	New	CO/A	35			2.0%	\$26,963,244	\$539,265	11/9/09	N			N	
Carlisle Carlisle K-8	Add / Reno	CON	41		7	2.0%	\$17,471,592	\$349,432	6/28/10	N	1			
Concord-Carlisle Concord Carlisle HS	New / Reno	DD		61		2.0%	\$80,891,231	\$1,617,825	1/16/12	N				
Danvers Danvers HS	Add / Reno	CON	37			2.0%	\$74,893,855	\$1,497,877	6/17/10	N				
Dedham Avery ES	New	CO/A			42	2.0%	\$21,806,569	\$436,131	1/28/10					
Douglas Douglas ES	New / Reno	DD			46	2.0%	\$28,373,528	\$567,471	10/7/11					
Dracut Dracut SHS	Add / Reno	DD		55		2.0%	\$58,398,935	\$1,167,979	5/4/11	N				
Duxbury Duxbury HS	New	DD		57		2.0%	\$113,907,594	\$2,278,152	7 - 17 - 1	N				
East Bridgewater E.Bridgewater HS	New	CON			64	2.0%	\$66,703,252	\$1,334,065	11/30/10					
Easthampton Easthampton HS	New	CON	40	1	11100	2.0%	\$40,649,045	\$812,981	5/25/10	N				
Essex North Shore AgrTech School	New	DD	42	2000		2.0%	\$125,000,000	\$2,500,000		N				
Fairhaven Rogers ES	New	DD		54		2.0%	\$23,610,240	\$472,205		N				
Fall River Morton MS	New	CON		61	111/1	2.0%	\$47,814,757	\$956,295	and and a second	N				
Franklin Franklin HS	New	PS&B			62	2.0%	\$91.663.992	\$1,833,280	USGBC					
Grafton Grafton Memorial SHS	New	CON	7575	37		2.0%	\$64,305,275	\$1,286,106	4/23/10	N		21-		
Hampden-Wilbraham Minnechaug HS	New	CON	44			2.0%	\$76,796,379	\$1,535,928	11/30/09	Y	32	1		
Hanover Hanover HS	New	CO/A	41	0 0	1000 S	2.0%	\$46,181,036	\$923,621	6/23/09	Y	36	0	N	
Hingham Hingham MS	New	DD	7.7		61	2.0%	\$59,059,904	\$1,181,198						
Hudson Kennedy MS	New	CON	2233	2 2	55	2.0%	\$41,416,977	\$828,340	-					
Leominster Leominster SHS	Add / Reno	CON	26			0%^	\$43;103,450	\$0.^						
Longmeadow Longmeadow HS	New	CON	38			2.0%	\$65,595,405	\$1,311,908	6/16/10	N				
Lynnfield Lynnfield HS	Add / Reno	ממ	1000			0%^	\$4,225,106	\$0 ^		N				
Manchester-Essex Reg. HS	New	CO/A	34			0%*	\$48,637,120	\$0.	?	Υ	MRET - ?		N	
Marblehead Glover Primary	New	DD			42	2.0%*	\$25,515,420	\$0 "						
Maynard Maynard HS	New	CON		65		2.0%	\$42,280,580	\$845,612		N				
Methuen Methuen HS	Add / Reno	CON	44			2.0%	\$94,036,463	\$1,880,729	6/22/10	N				
Middleton How-Manning IS (WL)	New	CO/A	36	9 9		2.0%	\$30,114,849	\$602,297	8/12/09	Y	42	0	N	
Nashoba Pompositticut Primary	Add / Reno	CON	39			2.0%	\$35,658,326	\$713,167	3/11/10	N				
Natick Natick HS	New	CON	1000		64	2.0%	\$82,016,562	\$1,640,331	3/4/10	100000				
Norfolk Freeman-Centennial IS	New	CON	40			2.0%	\$32,500,093	\$650,002	5/5/10	N				
Norfolk County Aggie HS	Add / Reno	DD	42			2.0%	\$27,564,046	\$551,281	6/28/10	N				
North Reading N.Reading HS	Add / Reno	PS&B			41	2.0%	\$91,498,884	\$1,829,978	USGBC	112000				
Norton Norton HS	Add / Reno	DD		48		2.0%	\$33,350,525	\$667,011		N				
Norwood Norwood HS	New	CO/A	42			2.0%	\$73,940,000	\$1,478,800	4/2/09	Y	27	10	N	
Plymouth Plymouth North HS	New	CON			67	2.0%	\$79,420,894	\$1,588,418	10/14/09		-			
Quincy Central MS	New	DD	960		65	2.0%	\$41,246,027	\$824,921	4/19/11	200.00	200.0	2012	100	
Rochester Rochester Memorial ES	Add / Reno	CO/A	37		-	2.0%	\$25,268,708	\$505,374	11/24/09	Y	25	10	N	
Rockland Rogers MS	New / Reno	CON	1000		53	2.0%	\$83,032,496	\$1,660,650	12/24/09	2000	10000		-	
Sharon Sharon MS	Add / Reno	CO/A	34			2.0%	\$43,950,340	\$879,007	3/4/10	Y	38	0	N	
Shrewsbury Sherwood MS	New	CON	40	_		2.0%	\$44,981,652	\$899,633	5/25/10	N			-	_
Somerset Somerset HS	New	DD			68	2.0%	\$74,198,010	\$1,483,960	1/23/12	-				
Somerville Community School K-8	Add / Reno	DD	04	67		2.0%	\$19,092,349	\$381,847	7/15/10	N			-	
Southbridge Southbridge HS	New	CON	31	_		1.5%	\$67,196,298	\$1,007,944	5/5/10	N			\vdash	\vdash
Southeastern Reg VocTech HS	Add / Reno	DD	40	50		2.0%	\$32,485,759	\$649,715	9/20/11	N			_	
Southern Worcester Bay Path RVTHS	Add / Reno	PS&B		50	47	2.0%	\$66,029,041	\$1,320,581	4000141	N				
Springfield Forest Park MS (WL)	Add / Reno	DD	00.0		47	2.0%	\$43,403,082	\$868,062	10/5/11	NI.				
Springfield Putnam Voc Tech HS (WL)	A LL LD	CON	36.2	40		2.0%	\$114,303,152	\$2,286,063	7/22/09	N				
Stoneham Stoneham MS	Add / Reno Add / Reno	PS&B CON	32.8	46		2.0%	\$36,931,465 \$41,844,754	\$738,629 \$627,671	3/9/10	N N				$\overline{}$
Sturbridge Burgess ES					-								_	$\overline{}$
Sutton Sutton MS	Add / Reno	CON	38 34		-	2.0%	\$53,878,879	\$1,077,578	6/19/10	N N			_	-
Tewksbury Memorial HS	New	CON	34	51	-	2.0%	\$73,584,127	\$1,471,683 \$777,414	3/11/10	N			_	_
Uxbridge Uxbridge HS	New / Rese	CO/A	24	51	-	2.0%	\$38,870,723			N			A1	
Wayland Wayland HS	New / Reno		34		_	2.0%*	\$62,500,000	\$0.	2/23/10				N	
Wellesley Wellesley SHS		CO/A	37			2.0%*	\$100,293,056	\$0.	8/3/10	N			N	
West Springfield W. Springfield HS	New	CON		_	51	2.0%	\$86,010,363	\$1,720,207	4/4/11					
Westfield Gibbs ES	New	DD		59	50	2.0%	\$34,123,833	\$682,477 \$498,570	12/8/11	N				
Weston Field ES Williamsburg Dunphy IS							\$24,928,495		1/5/12	N N	\vdash		_	_
	Add / Reno	PS88		49	48	2.0%	\$11,198,842 \$68,840,813	\$223,977 \$1,376,816		N				
Wilmington I Wilmington LIC														
Wilmington Wilmington HS	New	DD		44	40				10/24/11	p.i	-			_
Wilmington Wilmington HS Winchester Vinson-Owen ES Woburn Goodyear ES	New New New	DD DD CO/A	38	44	70	2.0%	\$25,998,657 \$24,375,769	\$1,376,616 \$0 * \$487,515	10/24/11	N V	34	2	N	

Added conditional
Green
Reimbursement
Amount in dollars



1			MA-	MA-			BASIS OF ESTIMATED TOTAL	ADDED CONDITIONAL	PROJECT	PROVISIONAL REVIEW			FINAL REVIEW	
200 200	New / Add /		CHPS	CHPS	LEED-S		FACILITIES	GREEN	REG.	approval letter sent	points achieved	points	approval letter sent	points achieved
PROJECT Adams-Cheshire Hoosac Valley M/HS	Reno Add / Reno	PHASE	2006	2009	2009 60	2.0%	GRANT \$40,561,257	REIMBURSEMENT \$811,225	1/21/11	etter sent	acmeved	pending	letter sent	acmeved
Andover Bancroft ES	New	DD			54	2.0%	\$38,122,167	\$762,443	4/4/11					
Arlington Thompson ES	New	DD		54	34	2.0%	\$19,071,405	\$381,428	9/1/11	N				
Ashburnham-Westminster Briggs ES	New	DD		52		2.0%	\$27,973,738	\$559,475	9/26/11	N			-	
Belmont Wellington ES	New	CO/A	47		-	2.0%*	\$31,000,050	\$0.	3/4/10	N				
Berlin-Boylston Tahanto RHS	New	CON	43			2.0%	\$40,697,419	\$813,948	6/22/10	N				
Beverly Beverly HS	New	CO/A	48			2.0%	\$80,155,000	\$1,603,100	4/9/09	Y	34	0	N	
Billerica Parker ES	New	CON	34	7		2.0%	\$31,565,064	\$631,301	3/9/10	N				
Brookline Heath K-8	Add / Reno	CON	23			0%^	\$3,380,588	\$0 ^						
Brookline Runkle K-8	Add / Reno	CON	37	7 1		2.0%	\$28,515,877	\$570,318	9/23/09	Y	38	2		
Burlington Memorial ES	New	CO/A	35			2.0%	\$26,963,244	\$539,265	11/9/09	N			N	
Carlisle Carlisle K-8	Add / Reno	CON	41	3 3	- 0	2.0%	\$17,471,592	\$349,432	6/28/10	N				
Concord-Carlisle Concord Carlisle HS	New / Reno	DD		61		2.0%	\$80,891,231	\$1,617,825	1/16/12	N				
Danvers Danvers HS	Add / Reno	CON	37	1 1111 1		2.0%	\$74,893,855	\$1,497,877	6/17/10	N				
Dedham Avery ES	New	CO/A			42	2.0%	\$21,806,569	\$436,131	1/28/10					
Douglas Douglas ES	New / Reno	DD			46	2.0%	\$28,373,528	\$567,471	10/7/11					
Dracut Dracut SHS	Add / Reno	DD		55	-	2.0%	\$58,398,935	\$1,167,979	5/4/11	N	_		_	
Duxbury Duxbury HS	New	DD		57	0.4	2.0%	\$113,907,594	\$2,278,152	11/00/10	N				
East Bridgewater E.Bridgewater HS	New	CON	40		64	2.0%	\$66,703,252	\$1,334,065	11/30/10					
Easthampton Easthampton HS	New	CON	40			2.0%	\$40,649,045	\$812,981	5/25/10	N			_	_
Essex North Shore AgrTech School	New	DD	42	54		2.0%	\$125,000,000	\$2,500,000		N N				_
Fairhaven Rogers ES Fall River Morton MS	New New	CON		61		2.0%	\$23,610,240	\$472.205 \$956.295		N N				_
Franklin Franklin HS	New	PS&B		01	62	2.0%	\$47,814,757 \$91,663,992	\$956,295	USGBC	N				
Grafton Grafton Memorial SHS	New	CON		37	02	2.0%	\$64,305,275	\$1,286,106	4/23/10	N				
Hampden-Wilbraham Minnechaug HS	New	CON	44	- 51	_	2.0%	\$76,796,379	\$1,535,928	11/30/09	Y	32		_	
Hanover Hanover HS	New	CO/A	41	_		2.0%	\$46,181,036	\$923,621	6/23/09	V	36	0	N	
Hingham Hingham MS	New	DD	71		61	2.0%	\$59,059,904	\$1,181,198	0/20/03		50		- 1	
Hudson Kennedy MS	New	CON			55	2.0%	\$41,416,977	\$828,340						
Leominster Leominster SHS	Add / Reno	CON	26			0%^	\$43:103.450	\$0.^						
Longmeadow Longmeadow HS	New	CON	38			2.0%	\$65,595,405	\$1,311,908	6/16/10	N				
Lynnfield Lynnfield HS	Add / Reno	DD				0%^	\$4,225,106	\$0 ^		N				
Manchester-Essex Reg. HS	New	CO/A	34			0%*	\$48,637,120	\$0.	?	Y	MRET - ?		N	
Marblehead Glover Primary	New	DD			42	2.0%*	\$25,515,420	\$0 *						
Maynard Maynard HS	New	CON		65		2.0%	\$42,280,580	\$845,612		N				
Methuen Methuen HS	Add / Reno	CON	44			2.0%	\$94,036,463	\$1,880,729	6/22/10	N				
Middleton How-Manning IS (WL)	New	CO/A	36	1	-	2.0%	\$30,114,849	\$602,297	8/12/09	Υ	42	0	N	
Nashoba Pompositticut Primary	Add / Reno	CON	39			2.0%	\$35,658,326	\$713,167	3/11/10	N				
Natick Natick HS	New	CON			64	2.0%	\$82,016,562	\$1,640,331	3/4/10					
Norfolk Freeman-Centennial IS	New	CON	40		_	2.0%	\$32,500,093	\$650,002	5/5/10	N				
Norfolk County Aggie HS	Add / Reno	DD	42			2.0%	\$27,564,046	\$551,281	6/28/10	N	_		-	
North Reading N.Reading HS	Add / Reno	PS&B		40	41	2.0%	\$91,498,884	\$1,829,978	USGBC	A.				
Norton Norton HS	Add / Reno New	DD CO/A	42	48		2.0%	\$33,350,525	\$667,011	4/0/00	N	27	10	N .	
Norwood Norwood HS	New	CON	42	-	67	2.0%	\$73,940,000	\$1,478,800	10/14/09	Y	27	10	N	
Plymouth Plymouth North HS Quincy Central MS	New	DD		_	65	2.0%	\$79,420,894 \$41,246,027	\$1,588,418 \$824,921	4/19/11					
Rochester Rochester Memorial ES	Add / Reno	CO/A	37		90	2.0%	\$25,268,708	\$505,374	11/24/09	Y	25	10	N	
Rockland Rogers MS	New / Reno	CON	31	-	53	2.0%	\$83,032,496	\$1,660,650	12/24/09	-	20	10	- 14	
Sharon Sharon MS	Add / Reno	CO/A	34		- 50	2.0%	\$43,950,340	\$879,007	3/4/10	Y	38	0	N	
Shrewsbury Sherwood MS	New	CON	40			2.0%	\$44,981,652	\$899,633	5/25/10	N .		-		
Somerset Somerset HS	New	DD	10		68	2.0%	\$74,198,010	\$1,483,960	1/23/12	-				
Somerville Community School K-6	Add / Reno	DD		67		2.0%	\$19,092,349	\$381,847	7/15/10	N				
Southbridge Southbridge HS	New	CON	31			1.5%	\$67,196,298	\$1,007,944	5/5/10	N				
Southeastern Reg VocTech HS	Add / Reno	DD	40			2.0%	\$32,485,759	\$649,715	9/20/11	N				
Southern Worcester Bay Path RVTHS	Add / Reno	PS&B		50		2.0%	\$66,029,041	\$1,320,581		N				
Springfield Forest Park MS (WL)	Add / Reno	DD			47	2.0%	\$43,403,082	\$868,062	10/5/11	5				
Springfield Putnam Voc Tech HS (WL)		CON	36.2			2.0%	\$114,303,152	\$2,286,063	7/22/09	N				
Stoneham Stoneham MS	Add / Reno	PS&B		46	- 3	2.0%	\$36,931,465	\$738,629		N				
Sturbridge Burgess ES	Add / Reno	CON	32.8			1.5%	\$41,844,754	\$627,671	3/9/10	N				
Sutton Sutton MS	Add / Reno	CON	38	8 9		2.0%	\$53,878,879	\$1,077,578	6/19/10	N				
Tewksbury Memorial HS	New	CON	34			2.0%	\$73,584,127	\$1,471,683	3/11/10	N				
Uxbridge Uxbridge HS	New	CON		51	- 1	2.0%	\$38,870,723	\$777,414	10/4/10	N				
Wayland Wayland HS	New / Reno	CO/A	34		_	2.0%*	\$62,500,000	\$0.	2/23/10	N			N	
Wellesley Wellesley SHS	N/	CO/A	37			2.0%*	\$100,293,056	\$0 '	8/3/10	N			N	
West Springfield W. Springfield HS Westfield Gibbs ES	New New	CON		_	51 50	2.0%	\$86,010,363	\$1,720,207	4/4/11 12/8/11					
Westneid Gibbs ES Weston Field ES	New	DD		59	50	2.0%	\$34,123,833 \$24,928,495	\$682,477 \$498,570	1/5/12	N				
Weston Field ES Williamsburg Dunphy IS	Add / Reno	PS&B		49		2.0%	\$24,928,495 \$11,198,842	\$498,570 \$223,977	1/5/12	N N				
Wilmington Wilmington HS	New New	DD		49	48	2.0%	\$68,840,813	\$1,376,816		IV				
Winchester Vinson-Owen ES	New	DD		44	40	2.0%	\$25,998,657	\$1,376,616	10/24/11	N				
Woburn Goodyear ES	New	CO/A	38			2.0%	\$24,375,769	\$487,515	11/25/09	Y	34	2	N	
		CO/A	37		_	2.0%	\$45,911,881	\$918,238	6/29/09	N			N	

Project Registration Date



			MA- CHPS 2006	MA-			BASIS OF ESTIMATED TOTAL	ADDED CONDITIONAL	PROJECT	PROV	ISIONAL RE	EVIEW	FINAL REVIEW	
PROJECT	New / Add / Reno	PHASE		CHPS 2009	LEED-S 2009	RATE	FACILITIES GRANT	GREEN REIMBURSEMENT	REG. DATE	approval letter sent	points achieved	points pending	approval letter sent	points achieved
Adams-Cheshire Hoosac Valley M/HS	Add / Reno	CON			60 54	2.0%	\$40,561,257	\$811,225	1/21/11					
Andover Bancroft ES Arlington Thompson ES	New New	DD DD		54	54	2.0%	\$38,122,167 \$19,071,405	\$762,443 \$381,428	9/1/11	N				
Ashburnham-Westminster Briggs ES	New	DD		52		2.0%	\$27,973,738	\$559,475	9/26/11	N			_	
Belmont Wellington ES	New	CO/A	47	U.E.		2.0%	\$31,000,050	\$0.	3/4/10	N				
Berlin-Boylston Tahanto RHS	New	CON	43			2.0%	\$40,697,419	\$813,948	6/22/10	N				
Beverly Beverly HS	New	CO/A	48			2.0%	\$80,155,000	\$1,603,100	4/9/09	Y	34	.0	,N	
Billerica Parker ES	New	CON	34			2.0%	\$31,565,064	\$631,301	3/9/10	N				
Brookline Heath K-8	Add / Reno	CON	23			0%^	\$3,380,588	\$0 ^						
Brookline Runkle K-8	Add / Reno	CON	37		- 3	2.0%	\$28,515,877	\$570,318	9/23/09	Y	38	2		
Burlington Memorial ES Carlisle Carlisle K-8	New Add / Reno	CO/A CON	35 41	_	_	2.0%	\$26,963,244 \$17,471,592	\$539,265 \$349,432	11/9/09 6/28/10	N N			N	
Concord-Carlisle Concord Carlisle HS	New / Reno	DD	91	61	-	2.0%	\$80,891,231	\$1,617,825	1/16/12	N				
Danvers Danvers HS	Add / Reno	CON	37	- 01		2.0%	\$74,893,855	\$1,497,877	6/17/10	N				
Dedham Avery ES	New	CO/A			42	2.0%	\$21,806,569	\$436,131	1/28/10					
Douglas Douglas ES	New / Reno	DD			46	2.0%	\$28,373,528	\$567,471	10/7/11					
Dracut Dracut SHS	Add / Reno	DD		55	- 3	2.0%	\$58,398,935	\$1,167,979	5/4/11	N				
Duxbury Duxbury HS	New	DD		57		2.0%	\$113,907,594	\$2,278,152		N				
East Bridgewater E.Bridgewater HS	New	CON	40		64	2.0%	\$66,703,252	\$1,334,065	11/30/10					
Easthampton Easthampton HS Essex North Shore AgrTech School	New New	CON	40 42	_		2.0%	\$40,649,045 \$125,000,000	\$812,981 \$2,500,000	5/25/10	N N				_
Fairhaven Rogers ES	New	DD	42	54		2.0%	\$23,610,240	\$472,205		N				
Fall River Morton MS	New	CON		61		2.0%	\$47,814,757	\$956,295		N				
Franklin Franklin HS	New	PS&B			62	2.0%	\$91.663.992	\$1,833,280	USGBC					
Grafton Grafton Memorial SHS	New	CON	78.55	37		2.0%	\$64,305,275	\$1,286,106	4/23/10	N				
Hampden-Wilbraham Minnechaug HS	New	CON	44			2.0%	\$76,796,379	\$1,535,928	11/30/09	Y	32	1		
Hanover Hanover HS	New	CO/A	41		19004 \$	2.0%	\$46,181,036	\$923,621	6/23/09	Y	36	0	N	
Hingham Hingham MS	New	DD			61	2.0%	\$59,059,904	\$1,181,198						
Hudson Kennedy MS	New	CON			55	2.0%	\$41,416,977	\$828,340	7/		0			
Leominster Leominster SHS Longmeadow Longmeadow HS	Add / Reno New	CON	26 38	_	_	2.0%	\$43,103,450 \$65,595,405	\$0 ^ \$1,311,908	6/16/10	N			_	
Lynnfield Lynnfield HS	Add / Reno	DD	30	_	_	0964	\$4,225,106	\$1,311,906	6/16/10	N				
Manchester-Essex Reg. HS	New	CO/A	34	3		0%*	\$48,637,120	\$0.	?	Y	MRET - ?		N	
Marblehead Glover Primary	New	DD			42	2.0%"	\$25,515,420	\$0."						
Maynard Maynard HS	New	CON		65		2.0%	\$42,280,580	\$845,612		N	-			
Methuen Methuen HS	Add / Reno	CON	44			2.0%	\$94,036,463	\$1,880,729	6/22/10	N	2011			
Middleton How-Manning IS (WL)	New	CO/A	36			2.0%	\$30,114,849	\$602,297	8/12/09	Y	42	0	N	
Nashoba Pompositticut Primary	Add / Reno	CON	39			2.0%	\$35,658,326	\$713,167	3/11/10	N				
Natick Natick HS Norfolk Freeman-Centennial IS	New New	CON	40		64	2.0%	\$82,016,562 \$32,500,093	\$1,640,331 \$650,002	5/5/10	N				
Norfolk County Aggie HS	Add / Reno	DD	42		-	2.0%	\$27,564,046	\$551,281	6/28/10	N				
North Reading N.Reading HS	Add / Reno	PS&B	76		41	2.0%	\$91,498,884	\$1,829,978	USGBC	- 14				
Norton Norton HS	Add / Reno	DD		48		2.0%	\$33,350,525	\$667,011		N				
Norwood Norwood HS	New	CO/A	42			2.0%	\$73,940,000	\$1,478,800	4/2/09	Y	27	10	N	
Plymouth Plymouth North HS	New	CON	17/11		67	2.0%	\$79,420,894	\$1,588,418	10/14/09	3			100	
Quincy Central MS	New	DD	0.78		65	2.0%	\$41,246,027	\$824,921	4/19/11	- DOMESTIC	0.0	40	-	
Rochester Rochester Memorial ES	Add / Reno	CO/A CON	37			2.0%	\$25,268,708	\$505,374	11/24/09	Y	25	10	N	
Rockland Rogers MS Sharon Sharon MS	New / Reno Add / Reno	CO/A	34	_	53	2.0%	\$83,032,496 \$43,950,340	\$1,660,650 \$879,007	12/24/09 3/4/10	v	38	0	N	
Shrewsbury Sherwood MS	New New	CON	40			2.0%	\$43,950,340	\$899,633	5/25/10	N	50	- 0		
Somerset Somerset HS	New	DD	150		68	2.0%	\$74,198,010	\$1,483,960	1/23/12					
Somerville Community School K-6	Add / Reno	DD		67		2.0%	\$19,092,349	\$381,847	7/15/10	N	- 1			
Southbridge Southbridge HS	New	CON	31			1.5%	\$67,196,298	\$1,007,944	5/5/10	N				
Southeastern Reg VocTech HS	Add / Reno	DD	40			2.0%	\$32,485,759	\$649,715	9/20/11	N				
Southern Worcester Bay Path RVTHS	Add / Reno	PS&B		50	- 179	2.0%	\$66,029,041	\$1,320,581	4.00.00.00	N				
Springfield Forest Park MS (WL) Springfield Putnam Voc Tech HS (WL)	Add / Reno	CON	36.2		47	2.0%	\$43,403,082 \$114,303,152	\$868,062 \$2,286,063	10/5/11 7/22/09	N				
Stoneham Stoneham MS	Add / Reno	PS&B	36.2	46		2.0%	\$114,303,152 \$36,931,465	\$2,286,063	1122/09	N			-	
Sturbridge Burgess ES	Add / Reno	CON	32.8	40		1.5%	\$41,844,754	\$627,671	3/9/10	N				
Sutton Sutton MS	Add / Reno	CON	38	8		2.0%	\$53,878,879	\$1,077,578	6/19/10	N	-			
Tewksbury Memorial HS	New	CON	34			2.0%	\$73,584,127	\$1,471,683	3/11/10	N				
Uxbridge Uxbridge HS	New	CON		51	- 1	2.0%	\$38,870,723	\$777,414	10/4/10	N				
Wayland Wayland HS	New / Reno	CO/A	34			2.0%*	\$62,500,000	\$0.	2/23/10	N			N	
Wellesley Wellesley SHS		CO/A	37			2.0%*	\$100,293,056	\$0 '	8/3/10	N			N	
West Springfield W. Springfield HS	New	CON		-	51	2.0%	\$86,010,363	\$1,720,207	4/4/11					
Westfield Globs ES Weston Field ES	New New	DD		59	50	2.0%	\$34,123,833 \$24,928,495	\$682,477 \$498,570	12/8/11	N				
Weston Field ES Williamsburg Dunphy IS	Add / Reno	PS&B		49		2.0%	\$24,928,495 \$11,198,842	\$498,570 \$223,977	1/3/12	N N		_		
Wilmington Wilmington HS	New	DD		40	48	2.0%	\$68,840,813	\$1,376,816		14				
Winchester Vinson-Owen ES	New	DD		44	10	2.0%*	\$25,998,657	\$0.	10/24/11	N				
Woburn Goodyear ES	New	CO/A	38		- 2	2.0%	\$24,375,769	\$487,515	11/25/09	Y	34	2	N	
Worcester North HS (WL)		CO/A	37			2.0%	\$45,911,881	\$918,238	6/29/09	N			N	

Provisional Review



	N (A 44)		MA-	MA- CHPS	LEED-S		BASIS OF ESTIMATED TOTAL FACILITIES	ADDED CONDITIONAL	PROJECT	PROV	ISIONAL RE	EVIEW	FINAL F	REVIEW
PROJECT	New / Add / Reno	PHASE	2006	2009	2009	RATE	GRANT	GREEN REIMBURSEMENT	REG. DATE	letter sent		pending	letter sent	achieved
Adams-Cheshire Hoosac Valley M/HS	Add / Reno	CON			60	2.0%	\$40,561,257	\$811,225	1/21/11					
Andover Bancroft ES	New	DD			54	2.0%	\$38,122,167	\$762,443	4/4/11					
Arlington Thompson ES	New	DD		54	_	2.0%	\$19,071,405	\$381,428	9/1/11	N	_			
Ashburnham-Westminster Briggs ES	New	DD CO/A	47	52	_	2.0%	\$27,973,738	\$559,475	9/26/11	N N				
Belmont Wellington ES	New	CON	43		_	2.0%*	\$31,000,050	\$0.		N				
Berlin-Boylston Tahanto RHS	New New	CO/A	48		_	2.0%	\$40,697,419 \$80,155,000	\$813,948 \$1,603,100	6/22/10 4/9/09	Y	34	0	N	
Beverly Beverly HS Billerica Parker ES	New	CON	34	_	_	2.0%	\$31,565,000	\$1,603,100	3/9/10	N	34	:0	.N	
Brookline Heath K-8	Add / Reno	CON	23		_	0%^	\$3,380,588	\$631,301	3/9/10	N				
Brookline Runkle K-8	Add / Reno	CON	37	_	_	2.0%	\$28,515,877	\$570,318	9/23/09	Y	38	2		
Burlington Memorial ES	New	CO/A	35		-	2.0%	\$26,963,244	\$539,265	11/9/09	N	30		N	
Carlisle Carlisle K-8	Add / Reno	CON	41		_	2.0%	\$17,471,592	\$349,432	6/28/10	N			- 14	
Concord-Carlisle Concord Carlisle HS	New / Reno	DD	71	61		2.0%	\$80,891,231	\$1,617,825	1/16/12	N				
Danvers Danvers HS	Add / Reno	CON	37	- 01	_	2.0%	\$74,893,855	\$1,497,877	6/17/10	N				
Dedham Avery ES	New	CO/A	31		42	2.0%	\$21,806,569	\$436,131	1/28/10	- 14				
Douglas Douglas ES	New / Reno	DD			46	2.0%	\$28,373,528	\$567,471	10/7/11					
Dracut Dracut SHS	Add / Reno	DD	-	55	10	2.0%	\$58,398,935	\$1,167,979	5/4/11	N				
Duxbury Duxbury HS	New	DD		57		2.0%	\$113,907,594	\$2,278,152		N				
East Bridgewater E.Bridgewater HS	New	CON		-	64	2.0%	\$66,703,252	\$1,334,065	11/30/10					
Easthampton Easthampton HS	New	CON	40		V.	2.0%	\$40,649,045	\$812,981	5/25/10	N				
Essex North Shore AgrTech School	New	DD	42	C April 1		2.0%	\$125,000,000	\$2,500,000		N				
Fairhaven Rogers ES	New	DD	1000	54		2.0%	\$23,610,240	\$472,205		N				
Fall River Morton MS	New	CON		61		2.0%	\$47,814,757	\$956,295	Management &	N				
Franklin Franklin HS	New	PS&B			62	2.0%	\$91.663.992	\$1.833.280	USGBC	1000				
Grafton Grafton Memorial SHS	New	CON	7823	37		2.0%	\$64,305,275	\$1,286,106	4/23/10	N		200		
Hampden-Wilbraham Minnechaug HS	New	CON	44			2.0%	\$76,796,379	\$1,535,928	11/30/09	Y	32	1		
Hanover Hanover HS	New	CO/A	41	9 7	Treate 15	2.0%	\$46,181,036	\$923,621	6/23/09	Y	36	0	N	
Hingham Hingham MS	New	DD	100		61	2.0%	\$59,059,904	\$1,181,198						
Hudson Kennedy MS	New	CON		2	55	2.0%	\$41,416,977	\$828,340	3					
Leominster Leominster SHS	Add / Reno	CON	26			0%^	\$43,103,450	\$0.^						
Longmeadow Longmeadow HS	New	CON	38			2.0%	\$65,595,405	\$1,311,908	6/16/10	N				
Lynnfield Lynnfield HS	Add / Reno	DD	1000			0%^	\$4,225,106	\$0 ^		N				
Manchester-Essex Reg. HS	New	CO/A	34			0%*	\$48,637,120	\$0.	?	Υ	MRET - ?		N	
Marblehead Glover Primary	New	DD			42	2.0%*	\$25,515,420	\$0 "						
Maynard Maynard HS	New	CON		65		2.0%	\$42,280,580	\$845,612		N				
Methuen Methuen HS	Add / Reno	CON	44			2.0%	\$94,036,463	\$1,880,729	6/22/10	N			-	
Middleton How-Manning IS (WL)	New	CO/A	36		-	2.0%	\$30,114,849	\$602,297	8/12/09	Y	42	0	N	
Nashoba Pompositticut Primary	Add / Reno	CON	39			2.0%	\$35,658,326	\$713,167	3/11/10	N				
Natick Natick HS	New	CON	24.0	8	64	2.0%	\$82,016,562	\$1,640,331	3/4/10	N				
Norfolk Freeman-Centennial IS	New	CON	40		_	2.0%	\$32,500,093	\$650,002	5/5/10	N				
Norfolk County Aggie HS	Add / Reno	DD	42			2.0%	\$27,564,046	\$551,281	6/28/10	N		_		
North Reading N.Reading HS Norton Norton HS	Add / Reno Add / Reno	PS&B DD		40	41	2.0%	\$91,498,884 \$33,350,525	\$1,829,978	USGBC	N/		_		
Norwood Norwood HS	New New	CO/A	42	48		2.0%	\$73,940,000	\$667,011 \$1,478,800	4/2/09	N	27	10	N	
Plymouth Plymouth North HS	New	CON	42		67	2.0%	\$79,420,894	\$1,588,418	10/14/09	1	2/	10	N	
Quincy Central MS	New	DD		_	65	2.0%	\$41,246,027	\$824,921	4/19/11				-	
Rochester Rochester Memorial ES	Add / Reno	CO/A	37		- 00	2.0%	\$25,268,708	\$505,374	11/24/09	Y	25	10	N	
Rockland Rogers MS	New / Beno	CON	01	-	53	2.0%	\$83,032,496	\$1,660,650	12/24/09		2.0	10	- 11	
Sharon Sharon MS	Add / Reno	CO/A	34			2.0%	\$43,950,340	\$879,007	3/4/10	Y	38	0	N	
Shrewsbury Sherwood MS	New	CON	40			2.0%	\$44,981,652	\$899,633	5/25/10	N				
Somerset Somerset HS	New	DD	157.0		68	2.0%	\$74,198,010	\$1,483,960	1/23/12					
Somerville Community School K-8	Add / Reno	DD		67		2.0%	\$19,092,349	\$381,847	7/15/10	N				
Southbridge Southbridge HS	New	CON	31			1.5%	\$67,196,298	\$1,007,944	5/5/10	N				
Southeastern Reg VocTech HS	Add / Reno	DD	40			2.0%	\$32,485,759	\$649,715	9/20/11	N				
Southern Worcester Bay Path RVTHS	Add / Reno	PS&B		50		2.0%	\$66,029,041	\$1,320,581		N				
Springfield Forest Park MS (WL)	Add / Reno	DD			47	2.0%	\$43,403,082	\$868,062	10/5/11					
Springfield Putnam Voc Tech HS (WL)		CON	36.2			2.0%	\$114,303,152	\$2,286,063	7/22/09	N				
Stoneham Stoneham MS	Add / Reno	PS&B		46		2.0%	\$36,931,465	\$738,629		N				
Sturbridge Burgess ES	Add / Reno	CON	32.8			1.5%	\$41,844,754	\$627,671	3/9/10	N				
Sutton Sutton MS	Add / Reno	CON	38	8 9		2.0%	\$53,878,879	\$1,077,578	6/19/10	N	- 1			
Tewksbury Memorial HS	New	CON	34			2.0%	\$73,584,127	\$1,471,683	3/11/10	N				
Uxbridge Uxbridge HS	New	CON		51		2.0%	\$38,870,723	\$777,414	10/4/10	N				
Wayland Wayland HS	New / Reno	CO/A	34			2.0%*	\$62,500,000	\$0.	2/23/10	N			N	
Wellesley Wellesley SHS	10	CO/A	37			2.0%"	\$100,293,056	\$0 *	8/3/10	N	- 1		N	
West Springfield W. Springfield HS	New	CON			51	2.0%	\$86,010,363	\$1,720,207	4/4/11					
Westfield Gibbs ES	New	DD			50	2.0%	\$34,123,833	\$682,477	12/8/11					
Weston Field ES	New	DD		59		2.0%	\$24,928,495	\$498,570	1/5/12	N				
Williamsburg Dunphy IS	Add / Reno	PS88		49	- 9	2.0%	\$11,198,842	\$223,977		N				
Wilmington Wilmington HS	New	DD			48	2.0%	\$68,840,813	\$1,376,816		1				
Winchester Vinson-Owen ES	New	DD		44	_	2.0%*	\$25,998,657	\$0.	10/24/11	N		-		
Woburn Goodyear ES	New	CO/A	38		_	2.0%	\$24,375,769	\$487,515	11/25/09	Y	34	2	N	
Worcester North HS (WL)		CO/A	37			2.0%	\$45,911,881	\$918,238	6/29/09	N			N	





Three Milestones

1. Project Registration

- When ASAP
- No later than execution of PFA

2. Submittal for Provisional Review

- When Completion of CDs (preferably prior commencement of construction)
- No later than "Notice to Proceed"

3. Submittal for Final Review

- When Within 90 days of substantial completion
- No later than final completion
- Required for closeout Final Audit cannot be completed



			MA-	MA-			BASIS OF ESTIMATED TOTAL	ADDED CONDITIONAL	PROJECT	PROV	ISIONAL RE	EVIEW	FINAL I	REVIEW
PROJECT	New / Add / Reno	PHASE	CHPS 2006	CHPS 2009	LEED-S 2009	RATE	FACILITIES GRANT	GREEN REIMBURSEMENT	REG. DATE	approval letter sent	points achieved	points pending	approval letter sent	points
dams-Cheshire Hoosac Valley M/HS	Add / Reno	CON	2000	2005	60	2.0%	\$40,561,257	\$811,225	1/21/11					
indover Bancroft ES	New	DD			54	2.0%	\$38,122,167	\$762,443	4/4/11					
rlington Thompson ES	New	DD	n .	54	- 8	2.0%	\$19,071,405	\$381,428	9/1/11	N				
shburnham-Westminster Briggs ES	New	DD		52		2.0%	\$27,973,738	\$559,475	9/26/11	N				
lelmont Wellington ES	New	CO/A	47		- ×	2.0%*	\$31,000,050	\$0.	3/4/10	N				
lerlin-Boylston Tahanto RHS	New	CON	43			2.0%	\$40,697,419	\$813,948	6/22/10	N	- 1	-		
leverly Beverly HS	New	CO/A	48			2.0%	\$80,155,000	\$1,603,100	4/9/09	Y	34	.0	N	
illerica Parker ES	New	CON	34			2.0%	\$31,565,064	\$631,301	3/9/10	N				
rookline Heath K-8	Add / Reno	CON	23			0%^	\$3,380,588	\$0 ^						
rookline Runkle K-8	Add / Reno	CON	37		- 8	2.0%	\$28,515,877	\$570,318	9/23/09	Y	38	2		
urlington Memorial ES	New	CO/A	35			2.0%	\$26,963,244	\$539,265	11/9/09	N			N	
arlisle Carlisle K-8	Add / Reno	CON	41		- 8	2.0%	\$17,471,592	\$349,432	6/28/10	N				
Concord-Carlisle Concord Carlisle HS	New / Reno	DD	100114	61		2.0%	\$80,891,231	\$1,617,825	1/16/12	N				
Danvers Danvers HS	Add / Reno	CON	37	1000		2.0%	\$74,893,855	\$1,497,877	6/17/10	N				
ledham Avery ES	New	CO/A			42	2.0%	\$21,806,569	\$436,131	1/28/10					
ouglas Douglas ES	New / Reno	DD			46	2.0%	\$28,373,528	\$567,471	10/7/11					
Pracut Dracut SHS	Add / Reno	DD		55	- 1	2.0%	\$58,398,935	\$1,167,979	5/4/11	N				
Ouxbury Duxbury HS	New	DD		57	1.0	2.0%	\$113,907,594	\$2,278,152	1 - 7 - 17 11 - 7	N				
ast Bridgewater E.Bridgewater HS	New	CON			64	2.0%	\$66,703,252	\$1,334,065	11/30/10		- 2			
asthampton Easthampton HS	New	CON	40			2.0%	\$40,649,045	\$812,981	5/25/10	N				
ssex North Shore AgrTech School	New	DD	42	1000		2.0%	\$125,000,000	\$2,500,000	()	N				
airhaven Rogers ES	New	DD		54		2.0%	\$23,610,240	\$472.205		N				
all River Morton MS	New	CON		61		2.0%	\$47,814,757	\$956,295	Management &	N			- 3	
ranklin Franklin HS	New	PS&B			62	2.0%	\$91.663.992	\$1,833,280	USGBC					
Grafton Grafton Memorial SHS	New	CON	7,715	37		2.0%	\$64,305,275	\$1,286,106	4/23/10	N				
lampden-Wilbraham Minnechaug HS	New	CON	44			2.0%	\$76,796,379	\$1,535,928	11/30/09	Y	32	1		
lanover Hanover HS	New	CO/A	41		- march 30	2.0%	\$46,181,036	\$923,621	6/23/09	Y	36	0	N	
lingham Hingham MS	New	DD			61	2.0%	\$59,059,904	\$1,181,198						
ludson Kennedy MS	New	CON			55	2.0%	\$41,416,977	\$828,340	7 6					
eominster Leominster SHS	Add / Reno	CON	26			0%^	\$43,103,450	\$0.^						
ongmeadow Longmeadow HS	New	CON	38			2.0%	\$65,595,405	\$1,311,908	6/16/10	N				
ynnfield Lynnfield HS	Add / Reno	DD				0%^	\$4,225,106	\$0 ^		N				
Manchester-Essex Reg. HS	New	CO/A	34			0%*	\$48,637,120	\$0.	?	Y	MRET - ?		N	
Marblehead Glover Primary	New	DD			42	2.0%"	\$25,515,420	\$0.					- 11	
Maynard Maynard HS	New	CON		65		2.0%	\$42,280,580	\$845,612		N				
Methuen Methuen HS	Add / Reno	CON	44			2.0%	\$94,036,463	\$1,880,729	6/22/10	N				
Middleton How-Manning IS (WL)	New	CO/A	36			2.0%	\$30,114,849	\$602,297	8/12/09	Y	42	0	N	
lashoba Pompositticut Primary	Add / Reno	CON	39			2.0%	\$35,658,326	\$713,167	3/11/10	N	76			
latick Natick HS	New	CON			64	2.0%	\$82,016,562	\$1,640,331	3/4/10	100000				
lorfolk Freeman-Centennial IS	New	CON	40			2.0%	\$32,500,093	\$650,002	5/5/10	N				
Norfolk County Aggie HS	Add / Reno	DD	42		-	2.0%	\$27,564,046	\$551,281	6/28/10	N				
Jorth Reading N.Reading HS	Add / Reno	PS&B	76		41	2.0%	\$91,498,884	\$1,829,978	USGBC	- 14				
lorton Norton HS	Add / Reno	DD		48		2.0%	\$33,350,525	\$667,011	00000	N				
lorwood Norwood HS	New	CO/A	42	40	_	2.0%	\$73,940,000	\$1,478,800	4/2/09	v	27	10	N	
lymouth Plymouth North HS	New	CON	76.		67	2.0%	\$79,420,894	\$1,588,418	10/14/09		1.7	10	10.0	
luincy Central MS	New	DD			65	2.0%	\$41,246,027	\$824,921	4/19/11					
Rochester Rochester Memorial ES	Add / Reno	CO/A	37			2.0%	\$25,268,708	\$505,374	11/24/09	Y	25	10	N	
Rockland Rogers MS	New / Reno	CON	31	-	53	2.0%	\$83,032,496	\$1,660,650	12/24/09	-	2.0	10	- 14	
haron Sharon MS	Add / Reno	CO/A	34		- 00	2.0%	\$43,950,340	\$879,007	3/4/10	V	38	0	N	
hrewsbury Sherwood MS	New New	CON	40			2.0%	\$44,981,652	\$899,633	5/25/10	N	30	- 0		
omerset Somerset HS	New	DD	40		68	2.0%	\$74,198,010	\$1,483,960	1/23/12	- 11				
iomerville Community School K-8	Add / Reno	DD		67	- 00	2.0%	\$19,092,349	\$381,847	7/15/10	N				
outhbridge Southbridge HS	New New	CON	31	- 07		1.5%	\$67,196,298	\$1,007,944	5/5/10	N		_	_	_
outhoridge Southbridge HS outheastern Reg VocTech HS	Add / Reno	DD	40	_		2.0%	\$32,485,759	\$649,715	9/20/11	N				_
outhern Worcester Bay Path RVTHS	Add / Reno	PS&B	40	50		2.0%	\$66,029,041	\$1,320,581	S/EU/11	N				
pringfield Forest Park MS (WL)	Add / Reno	DD		50	47	2.0%	\$43,403,082	\$868,062	10/5/11	- N				
pringfield Putnam Voc Tech HS (WL)	Auu / Hellu	CON	36.2	_	47	2.0%	\$114,303,152	\$2,286,063	7/22/09	N				
toneham Stoneham MS	Add / Reno	PS&B	30.2	46		2.0%	\$36,931,465	\$2,286,063	TIZZIU9	N				_
turbridge Burgess ES	Add / Reno	CON	32.8	40		1.5%	\$41,844,754	\$627.671	3/9/10	N				
uttoringe Burgess ES uttori Suttori MS	Add / Reno	CON	38			2.0%	\$53,878,879	\$1,077,578	6/19/10	N				-
ewksbury Memorial HS	New	CON	34	_	-	2.0%	\$73,584,127	\$1,471,683	3/11/10	N		_		_
kbridge Uxbridge HS	New	CON	34	51		2.0%	\$38.870.723	\$1,471,683	10/4/10	N				_
Vayland Wayland HS	New / Reno	CO/A	34	31		2.0%	\$62,500,000	\$0.	2/23/10	N			N	
	New / meno	GO/A	37		_				8/3/10	N			N	_
Vellesley Wellesley SHS	Maria	CON	3/		51	2.0%*	\$100,293,056	\$0 *	4/4/11	IN			IN	
Vest Springfield W. Springfield HS	New			_	51		\$86,010,363	\$1,720,207						
Vestfield Gibbs ES	New	DD		F0.	50	2.0%	\$34,123,833	\$682,477	12/8/11	-				
Veston Field ES	New	DD		59		2.0%	\$24,928,495	\$498,570	1/5/12	N			_	\vdash
Villiamsburg Dunphy IS	Add / Reno	PS88		49	10	2.0%	\$11,198,842	\$223,977		N				
Vilmington Wilmington HS	New	DD			48	2.0%	\$68,840,813	\$1,376,816						
Vinchester Vinson-Owen ES	New	DD		44		2.0%*	\$25,998,657	\$0.	10/24/11	N				
Voburn Goodyear ES	New	CO/A	38			2.0%	\$24,375,769	\$487,515	11/25/09	Y	34	2	N	
Vorcester North HS (WL)		CO/A	37			2.0%	\$45,911,881	\$918,238	6/29/09	N			N	

Massachusetts School Building Authority

Steven Grossman
Chairman, State Treasurer

John K. McCarthy *Executive Director*



Questions?

Contact: Karl Brown

617-720-4466

Karl.Brown@massschoolbuildings.org